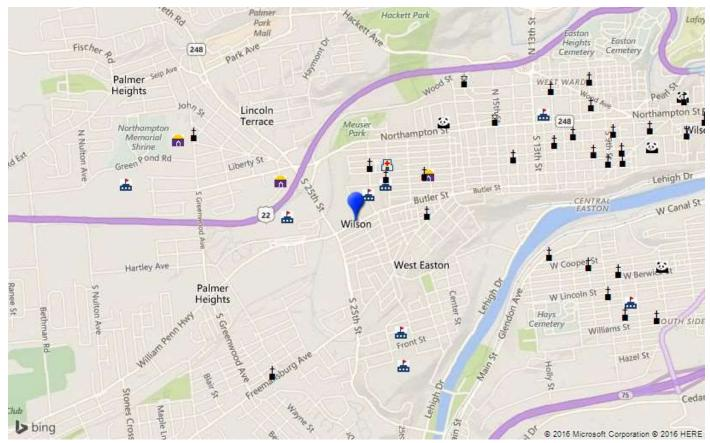


Wilson



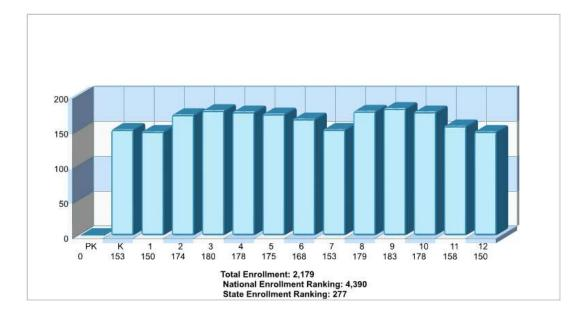
Prepared by RE/MAX real estate



Wilson

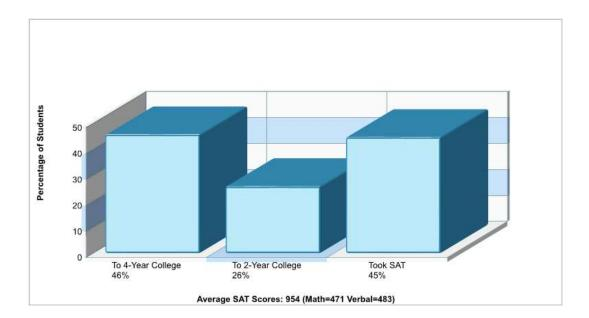
Prepared by RE/MAX real estate





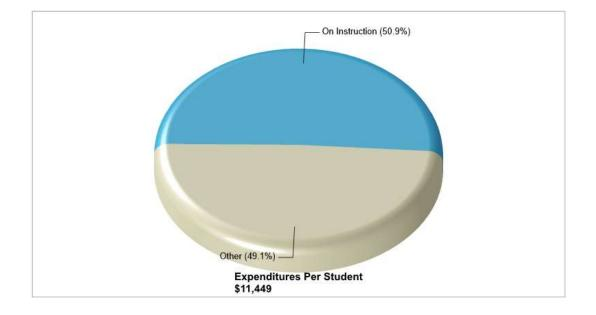
Location: Wilson, PA Student Enrollment By Grade

Location: Wilson, PA High School Statistics

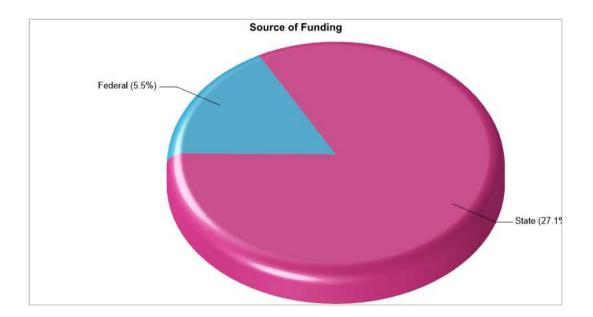




Location: Wilson, PA School Expenditures



Location: Wilson, PA School Funding



Prepared by RE/MAX real estate



Public Schools for District

WILSON AREA HS 424 WARRIOR LN, EAST	ON PA 18042			Phone: Grades:	()
-		o.u. u 	. .	0.0000.	55 IL
Distance from Subject:		School Type:	Regular		
	13.1 to 1	Students/Teachers:	669/51		
Mascot:	Warriors	School Colors :	Gold		
Average SAT:	954(Math 471 Verbal 483)	Graduates To 2-Year Coll	•		
Students Taking SAT:	45%	Graduates To 4-Year Coll	•		
Average ACT:	N/A	National Merit Finalists:	1		
Students Taking ACT:	N/A				
Enrollment By Grade:	9-183 10-178 11-158 12-150				
VILSON BOROUGH EL				Phone:	(484)373-6220
01 SOUTH 21ST ST, EA	ISTON, PA 18042			Grades:	KG - 04
istance from Subiect:	0.2 Miles	School Type:	Regular		
Student/Teacher Ratio:	16.0 to 1	Students/Teachers:	369/23		
lascot:	Wildcats	School Colors :	Gold		
verage SAT:	N/A	Graduates To 2-Year Coll	ege: N/A		
Students Taking SAT:	N/A	Graduates To 4-Year Coll	ege: N/A		
Verage ACT:	N/A	National Merit Finalists:	N/A		
Students Taking ACT:	N/A				
Enrollment By Grade:	K-73 1-64 2-85 3-82 4-65				
VONA EL SCH				Phone:	(484)373-6250
317 FRONT ST, EASTO	N, PA 18042			Grades:	KG - 04
istance from Subiect:	0.7 Miles	School Type:	Regular		
Student/Teacher Ratio:	14.7 to 1	Students/Teachers:	220/15		
lascot:	All Stars	School Colors :	Gold		
verage SAT:	N/A	Graduates To 2-Year Coll	ege: N/A		
Students Taking SAT:	N/A	Graduates To 4-Year Coll	ege: N/A		
Verage ACT:	N/A	National Merit Finalists:	N/A		
Students Taking ACT:	N/A				
Enrollment By Grade:	K-42 1-45 2-36 3-41 4-56				
VILSON AREA INTERME	EDIATE SCH			Phone:	(484)373-6110
400 FIRMSTONE ST, EA	ASTON, PA 18042			Grades:	05 - 08
Distance from Subject:	0.8 Miles	School Type:	Regular		
Student/Teacher Ratio:	13.2 to 1	Students/Teachers:	675/51		
lascot:	Lions	School Colors :	Gold		
verage SAT:	N/A	Graduates To 2-Year Coll			
tudents Taking SAT:	N/A	Graduates To 4-Year Coll	-		
verage ACT:	N/A	National Merit Finalists:	N/A		
Students Taking ACT:	N/A				
inrollment By Grade:	5-175 6-168 7-153 8-179				
-					(
VILLIAMS TOWNSHIP E 660 MORGAN HILL RD,				Phone: Grades:	(484)373-6170 KG - 04
istance from Subiect:	3.0 Miles	School Type:	Regular		
Student/Teacher Ratio:	11.7 to 1	Students/Teachers:	246/21		
lascot:	Rams	School Colors :	Black		
verage SAT:	N/A	Graduates To 2-Year Coll			
J			.		
Mascot: Average SAT:	N/A				



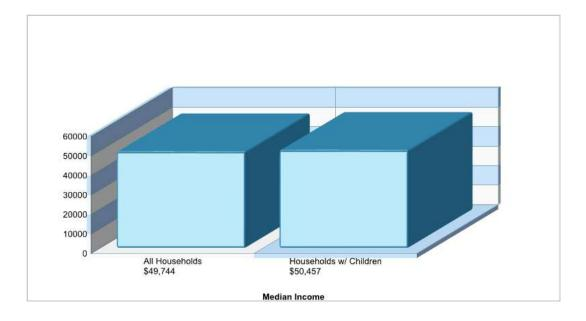
Public Schools for District

Students Taking SAT:N/AAverage ACT:N/AStudents Taking ACT:N/AEnrollment By Grade:K-38

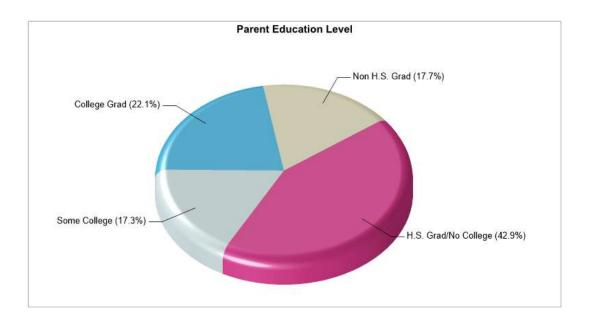
N/A N/A K-38 1-41 2-53 3-57 4-57 Graduates To 4-Year College: N/A National Merit Finalists: N/A



Location: Wilson, PA Household Income



Location: Wilson, PA Parent Education Level



Prepared by RE/MAX real estate



Private Schools

Type: Regular r: Coed t/Teacher Ratio: 18.9 t: Hawks Type: Regular r: Coed t/Teacher Ratio: 6.1 to t: N/A Type: Regular r: Coed t/Teacher Ratio: 12.0 t: N/A	Phone: Grades: 01 Phone: Grades:	(610) 258-0500 KG - KG N/A KG - 11
r: Coed t/Teacher Ratio: 18.9 t: Hawks Type: Regular r: Coed t/Teacher Ratio: 6.1 to t: N/A Type: Regular r: Coed t/Teacher Ratio: 12.0	Phone: Grades: 01 Phone: Grades:	KG - KG N/A
t: Hawks Type: Regular r: Coed t/Teacher Ratio: 6.1 to t: N/A Type: Regular r: Coed t/Teacher Ratio: 12.0	Phone: Grades: 01 Phone: Grades:	KG - KG N/A
Type: Regular r: Coed t/Teacher Ratio: 6.1 t t: N/A Type: Regular r: Coed t/Teacher Ratio: 12.0	Grades: o 1 Phone: Grades:	KG - KG N/A
r: Coed t/Teacher Ratio: 6.1 t t: N/A Type: Regular r: Coed t/Teacher Ratio: 12.0	Grades: o 1 Phone: Grades:	KG - KG N/A
r: Coed t/Teacher Ratio: 6.1 t t: N/A Type: Regular r: Coed t/Teacher Ratio: 12.0	Grades: o 1 Phone: Grades:	KG - KG N/A
r: Coed t/Teacher Ratio: 6.1 t t: N/A Type: Regular r: Coed t/Teacher Ratio: 12.0	Grades: o 1 Phone: Grades:	KG - KG N/A
r: Coed t/Teacher Ratio: 6.1 t t: N/A Type: Regular r: Coed t/Teacher Ratio: 12.0	Phone: Grades:	KG - KG N/A
r: Coed t/Teacher Ratio: 6.1 t t: N/A Type: Regular r: Coed t/Teacher Ratio: 12.0	Phone: Grades:	N/A
r: Coed t/Teacher Ratio: 6.1 t t: N/A Type: Regular r: Coed t/Teacher Ratio: 12.0	Phone: Grades:	
t N/A Type: Regular r: Coed t/Teacher Ratio: 12.0	Phone: Grades:	
Type: Regular r: Coed t/Teacher Ratio: 12.0	Grades:	
r: Coed t/Teacher Ratio: 12.0	Grades:	
r: Coed t/Teacher Ratio: 12.0	Grades:	
r: Coed t/Teacher Ratio: 12.0	Grades:	
r: Coed t/Teacher Ratio: 12.0	Grades:	
r: Coed t/Teacher Ratio: 12.0		
r: Coed t/Teacher Ratio: 12.0	to 1	
t/Teacher Ratio: 12.0	to 1	
	Phone:	N/A
	Grades:	PK - KG
Type: Regular		
r: Coed		
t/Teacher Ratio: 11.0	to 1	
:: N/A		
	Phone:	N/A
	Grades:	KG - KG
Type: Regular		
	to 1	
	•	
	Phone	N/A
		PK - KG
Type: Poquior	Grades.	
lei en :of	ler: Coed	ler: Coed ent/Teacher Ratio: 22.0 to 1 :ot: N/A Phone: Grades: ol Type: Regular ler: Coed



Private Schools

Students: 10 Student/ Homeroom Ratio: N/A School Colors: N/A Enrollment By Grade: PK-15 K-10

CAMBRIDGE DAY SCHOOL

2201 EMRICK BLVD, BETHLEHEM, PA 18020 Distance from Subject: 3.2 Miles Affiliation: Unknown Students: 10 Student/ Homeroom Ratio: N/A School Colors: N/A Enrollment By Grade: PK-10 K-5

Student/Teacher Ratio: 5.3 to 1 Mascot: N/A

		Phone:	N/A
		Grades:	PK - 4
School Type:	Regular		
Gender:	Coed		
Student/Teacher F	Ratio: 10.0 1	to 1	
Mascot: N/A			

NOTRE DAME HIG	SH SCHOOL			Phone:	(610) 868-1431
3417 CHURCH RD	, EASTON, PA 18045			Grades:	9 - 12
Distance from Sub	piect: 3.2 Miles	School Type:	Regular		
Affiliation:	Roman Catholic	Gender:	Coed		
Students:	562	Student/Teacher	Ratio: 17.3	to 1	
Student/ Homeroo	m Ratio: N/A	Mascot: Crusade	ers		
School Colors:	Royal				
Enrollment By Gra	ade: 9-149 10-110 11-123 12-180				

THE GODDARD SO 4500 FALMER DR.	CHOOL BETHLEHEM, PA 18020		Phone: Grades:	N/A PK - KG
Distance from Sub		School Type:	Regular	
Affiliation:	Unknown	Gender:	Coed	
Students:	13	Student/Teacher	Ratio: 13.0 to 1	
Student/ Homeroo	m Ratio: N/A	Mascot: N/A		
School Colors:	N/A			
Enrollment By Gra	de: PK-38 K-13			
MORAVIAN ACAD	EMY LIPPER SCHOOL		Phone:	N/A

WORAVIAN ACADEN	IT UPPER SCHOOL			Phone:	N/A	
4313 GREEN POND F	RD, BETHLEHEM, PA 18020			Grades:	9 - 12	
Distance from Subie	ct: 3.5 Miles	School Type:	Regular			
Affiliation:	Brethren	Gender:	Coed			
Students:	286	Student/Teacher	Ratio: 8.4 to	1		
Student/ Homeroom	Ratio: N/A	Mascot: N/A				
School Colors:	N/A					
Enrollment By Grade	e: 9-67 10-79 11-77 12-63					
						1
STS PHILIP & JAMES	S SCHOOL			Phone:	(908) 859-1244	
				• •		

				i none.	(300) 033-1244
137 ROSEBERRY S	T, PHILLIPSBURG, NJ 08865			Grades:	PK - 8
Distance from Subi	ect: 3.7 Miles	School Type:	Regular		
Affiliation:	Roman Catholic	Gender:	Coed		
Students:	186	Student/Teacher	Ratio: 11.4 to	o 1	
Student/ Homeroon	n Ratio: N/A	Mascot: N/A			
School Colors:	Kelly Green				
Enrollment By Grad	le: PK-30 K-24 1-14 2-24 3-23 4-15 5-21 6	6-19 7-29 8-17			



Private Schools

JUU URUIVIVELL ST. F	STIAN ACADEMY HILLIPSBURG, NJ 08865		Grad	es:	(908) 859-6464 PK - 8
Distance from Subject		School Type: Regula			
Affiliation:	Christian	Gender: Coed	•		
Students:	48	Student/Teacher Ratio: 7.6	to 1		
Student/ Homeroom R		Mascot: N/A			
School Colors:	Royal				
	PK-11 K-10 1-9 2-7 3-5 4-3 5-7 6-3 7-3 8-1				
BETHLEHEM CHRIST			Phon		610-868-6020
,	BETHLEHEM, PA 18020	• • • • • • •	Grad	es:	KG - 4
Distance from Subject		School Type: Regula	r		
Affiliation:	Christian	Gender: Coed			
Students:	126	Student/Teacher Ratio: 12.	9 to 1		
Student/ Homeroom R	atio: N/A	Mascot: Panthers			
School Colors:	Royal				
Enrollment By Grade:	K-21 1-25 2-19 3-16 4-22				
BUSY BEES LEARNIN	IG CENTER		Phon	e:	N/A
	HILLIPSBURG, NJ 08865		Grad	es:	PK - KG
Distance from Subject		School Type: Regula			
Affiliation:	Unknown	Gender: Coed			
Students:	15	Student/Teacher Ratio: 15.	0 to 1		
Student/ Homeroom R		Mascot: N/A			
School Colors:	N/A				
Enrollment By Grade:					
Distance from Subiec Affiliation: Students: Student/ Homeroom F	Roman Catholic 287 atio: N/A	School Type: Regula Gender: Coed Student/Teacher Ratio: 18. Mascot: Cougars			
Affiliation: Students: Student/ Homeroom F School Colors:	Roman Catholic 287	Gender: Coed Student/Teacher Ratio: 18. Mascot: Cougars			
Affiliation: Students: Student/ Homeroom F School Colors:	Roman Catholic 287 atio: N/A Royal	Gender: Coed Student/Teacher Ratio: 18. Mascot: Cougars			
Affiliation: Students: Student/ Homeroom F School Colors: Enrollment By Grade: LEHIGH LEARNING A	Roman Catholic 287 atio: N/A Royal PK-23 K-35 1-28 2-34 3-30 4-35 5-33 6-31 7-31 8	Gender: Coed Student/Teacher Ratio: 18. Mascot: Cougars	6 to 1 Phon		N/A
Affiliation: Students: Student/ Homeroom F School Colors: Enrollment By Grade: LEHIGH LEARNING A 113 S MAIN ST, NAZA	Roman Catholic 287 atio: N/A Royal PK-23 K-35 1-28 2-34 3-30 4-35 5-33 6-31 7-31 8 CADEMY RETH, PA 18064	Gender: Coed Student/Teacher Ratio: 18. Mascot: Cougars	6 to 1 Phon Grade		N/A 10 - 12
Affiliation: Students: Student/ Homeroom F School Colors: Enrollment By Grade: LEHIGH LEARNING A	Roman Catholic 287 atio: N/A Royal PK-23 K-35 1-28 2-34 3-30 4-35 5-33 6-31 7-31 8 CADEMY RETH, PA 18064	Gender: Coed Student/Teacher Ratio: 18. Mascot: Cougars	6 to 1 Phon Grade		
Affiliation: Students: Student/ Homeroom F School Colors: Enrollment By Grade: LEHIGH LEARNING A 113 S MAIN ST, NAZA Distance from Subiec	Roman Catholic 287 atio: N/A Royal PK-23 K-35 1-28 2-34 3-30 4-35 5-33 6-31 7-31 8 CADEMY RETH, PA 18064	Gender: Coed Student/Teacher Ratio: 18. Mascot: Cougars	6 to 1 Phon Grade		
Affiliation: Students: Student/ Homeroom F School Colors: Enrollment By Grade: LEHIGH LEARNING A 113 S MAIN ST, NAZA	Roman Catholic 287 autio: N/A Royal PK-23 K-35 1-28 2-34 3-30 4-35 5-33 6-31 7-31 8 CADEMY RETH, PA 18064 t: 5.3 Miles	Gender: Coed Student/Teacher Ratio: 18. Mascot: Cougars 3-30 School Type: Regula Gender: Coed Student/Teacher Ratio: 2.2	6 to 1 Phon Grade r		
Affiliation: Students: Student/ Homeroom F School Colors: Enrollment By Grade: LEHIGH LEARNING A 113 S MAIN ST, NAZA Distance from Subiec Affiliation:	Roman Catholic 287 tatio: N/A Royal PK-23 K-35 1-28 2-34 3-30 4-35 5-33 6-31 7-31 8 CADEMY RETH, PA 18064 t: 5.3 Miles Unknown 34	Gender: Coed Student/Teacher Ratio: 18. Mascot: Cougars 3-30 School Type: Regula Gender: Coed	6 to 1 Phon Grade r		
Affiliation: Students: Student/ Homeroom F School Colors: Enrollment By Grade: LEHIGH LEARNING A 113 S MAIN ST, NAZA Distance from Subiec Affiliation: Students:	Roman Catholic 287 tatio: N/A Royal PK-23 K-35 1-28 2-34 3-30 4-35 5-33 6-31 7-31 8 CADEMY RETH, PA 18064 t: 5.3 Miles Unknown 34	Gender: Coed Student/Teacher Ratio: 18. Mascot: Cougars 3-30 School Type: Regula Gender: Coed Student/Teacher Ratio: 2.2	6 to 1 Phon Grade r		
Affiliation: Students: Student/ Homeroom F School Colors: Enrollment By Grade: LEHIGH LEARNING A 113 S MAIN ST, NAZA Distance from Subiec Affiliation: Students: Student/ Homeroom F	Roman Catholic 287 tatio: N/A Royal PK-23 K-35 1-28 2-34 3-30 4-35 5-33 6-31 7-31 8 CADEMY RETH, PA 18064 t: 5.3 Miles Unknown 34 tatio: N/A N/A	Gender: Coed Student/Teacher Ratio: 18. Mascot: Cougars 3-30 School Type: Regula Gender: Coed Student/Teacher Ratio: 2.2	6 to 1 Phon Grade r		
Affiliation: Students: Student/ Homeroom F School Colors: Enrollment By Grade: LEHIGH LEARNING A 113 S MAIN ST, NAZA Distance from Subiec Affiliation: Students: Student/ Homeroom F School Colors:	Roman Catholic 287 tatio: N/A Royal PK-23 K-35 1-28 2-34 3-30 4-35 5-33 6-31 7-31 8 CADEMY RETH, PA 18064 t: 5.3 Miles Unknown 34 tatio: N/A N/A	Gender: Coed Student/Teacher Ratio: 18. Mascot: Cougars 3-30 School Type: Regula Gender: Coed Student/Teacher Ratio: 2.2	6 to 1 Phon Grade r	es:	
Affiliation: Students: Student/ Homeroom F School Colors: Enrollment By Grade: LEHIGH LEARNING A 113 S MAIN ST, NAZA Distance from Subiec Affiliation: Students: Student/ Homeroom F School Colors: Enrollment By Grade: BRIGHT HORIZONS	Roman Catholic 287 tatio: N/A Royal PK-23 K-35 1-28 2-34 3-30 4-35 5-33 6-31 7-31 8 CADEMY RETH, PA 18064 t: 5.3 Miles Unknown 34 tatio: N/A N/A	Gender: Coed Student/Teacher Ratio: 18. Mascot: Cougars 3-30 School Type: Regula Gender: Coed Student/Teacher Ratio: 2.2	6 to 1 Phon Grade r to 1	es: e:	10 - 12
Affiliation: Students: Student/ Homeroom F School Colors: Enrollment By Grade: LEHIGH LEARNING A 113 S MAIN ST, NAZA Distance from Subiec Affiliation: Students: Student/ Homeroom F School Colors: Enrollment By Grade: BRIGHT HORIZONS	Roman Catholic 287 (atio: N/A Royal PK-23 K-35 1-28 2-34 3-30 4-35 5-33 6-31 7-31 8 CADEMY RETH, PA 18064 t: 5.3 Miles Unknown 34 (atio: N/A N/A 10-5 11-18 12-11	Gender: Coed Student/Teacher Ratio: 18. Mascot: Cougars 3-30 School Type: Regula Gender: Coed Student/Teacher Ratio: 2.2	6 to 1 Phon Grade r to 1 Phon Grade	es: e:	10 - 12 N/A
Affiliation: Students: Student/ Homeroom F School Colors: Enrollment By Grade: LEHIGH LEARNING A 113 S MAIN ST, NAZA Distance from Subiec Affiliation: Students: Student/ Homeroom F School Colors: Enrollment By Grade: BRIGHT HORIZONS 424 STATE ROUTE 57 Distance from Subiec	Roman Catholic 287 (atio: N/A Royal PK-23 K-35 1-28 2-34 3-30 4-35 5-33 6-31 7-31 8 CADEMY RETH, PA 18064 t: 5.3 Miles Unknown 34 (atio: N/A N/A 10-5 11-18 12-11	Gender: Coed Student/Teacher Ratio: 18. Mascot: Cougars 3-30 School Type: Regula Gender: Coed Student/Teacher Ratio: 2.2 Mascot: N/A	6 to 1 Phon Grade r to 1 Phon Grade	es: e:	10 - 12 N/A
Affiliation: Students: Student/ Homeroom F School Colors: Enrollment By Grade: LEHIGH LEARNING A 113 S MAIN ST, NAZA Distance from Subiec Affiliation: Students: Students: Student/ Homeroom F School Colors: Enrollment By Grade: BRIGHT HORIZONS 424 STATE ROUTE 57	Roman Catholic 287 Patio: N/A Royal PK-23 K-35 1-28 2-34 3-30 4-35 5-33 6-31 7-31 8 CADEMY RETH, PA 18064 t: 5.3 Miles Unknown 34 PHILLIPSBURG, NJ 08865 t: 5.4 Miles	Gender: Coed Student/Teacher Ratio: 18. Mascot: Cougars 3-30 School Type: Regula Gender: Coed Student/Teacher Ratio: 2.2 Mascot: N/A School Type: Regula	6 to 1 Phon Grade r to 1 Phon Grade r	es: e:	10 - 12 N/A



Private Schools

7 N CONVENT AVE, NAZARETH, PA 18064 Grades: PK - 8 Distance from Subject: 5.7 Miles School Type: Regular Affiliation: Roman Catholic Gender: Coed Student/ Homeroom Ratio: N/A Mascot: N/A School Colors: Navy Navy Note that the second state of th	Student/ Homeroo		Mascot: N/A			
HOLY FAMILY ELEMENTARY SCHOOL Phone: (610) 759-5642 17 N CONVENT AVE, NAZARETH, PA 18064 Grades: PK - 8 Distance from Subject: 5.7 Miles School Type: Regular Affiliation: Roman Catholic Gender: Coed Students: 278 Student/Teacher Ratio: 14.9 to 1 Studenty Homeroom Ratio: N/A Mascot: N/A School Colors: Navy Navy Enrollment By Grade: PK-18 Enrollment By Grade: PK-18 1-28 2-38 3-39 4-36 5-37 6-36 7-12 8-34 Phone: N/A CAMBRIDGE DAY SCHOOL Phone: N/A Grades: KG - KG J986 TOWNSHIP LINE RD, BETHLEHEM, PA 18020 Grades: KG - KG Grades: KG - KG Distance from Subject: 6.6 Miles School Type: Regular Affiliation: Unknown Gender: Coed Students: 8 Student/Teacher Ratio: 8.0 to 1 Student/Teacher Ratio: 8.0 to 1 Student/School 1 School Colors: N/A Studenty Homeroom Ratio: N/A Mascot: N/A School Type: Regular School 1 School 1 School						
TY N CONVENT AVE, NAZARETH, PA 18064 Grades: PK - 8 Distance from Subject: 5.7 Miles School Type: Regular Affiliation: Roman Catholic Gender: Coed Student/ Homeroom Ratio: N/A Mascot: N/A School Colors: Navy May Mascot: N/A Enrollment By Grade: PK - 8 Phone: N/A Sag86 TOWNSHIP LINE RD, BETHLEHEM, PA 18020 Grades: KG - KG Distance from Subject: 6.6 Miles School Type: Regular Affiliation: Unknown Gender: Coed Student/Teacher Ratio: 8.0 to 1 Student/Teacher Ratio: 8.0 to 1 Student/ Homeroom Ratio: N/A Mascot: N/A School Colors: N/A Mascot: N/A Student/ Homeroom Ratio: N/A Mascot: N/A School Colors: N/A Grades: 3 - 12 <t< th=""><th>Enrollment By Gra</th><th>de: PK-18 K-12</th><th></th><th></th><th></th><th></th></t<>	Enrollment By Gra	de: PK-18 K-12				
Distance from Subject: 5,7 Miles Affiliation: Roman Catholic Gender: Coed Students: 278 Student/Teacher Ratio: 14.9 to 1 Student/Homeroom Ratio: N/A School Colors: Navy Enrollment By Grade: PK-31 K-18 1-28 2-38 3-39 4-36 5-37 6-36 7-12 8-34 CAMBRIDGE DAY SCHOOL 3986 TOWNSHIP LINE RD, BETHLEHEM, PA 18020 Distance from Subject: 6.6 Miles School Type: Regular Affiliation: Unknown Gender: Coed Student/Teacher Ratio: 8.0 to 1 Student/Homeroom Ratio: N/A School Colors: N/A Student/Homeroom Ratio: N/A Student/Homeroom Ratio: N/A Student/Homeroom Ratio: N/A Student/ Homeroom Ratio: N/A Student/ Homeroom Ratio: N/A Student/Teacher Ratio: 8.0 to 1 Student/ Romeroom Ratio: N/A Student/Teacher Ratio: 6.6 Miles Students: 24 Student/Teacher Ratio: 6.2 to 1 Mascot: N/A	HOLY FAMILY ELE	MENTARY SCHOOL			Phone:	(610) 759-5642
Affiliation:Roman CatholicGender:CoedStudents:278Student/Teacher Ratio: 14.9 to 1Student/ Homeroom Ratio:N/AMascot:School Colors:NavyEnrollment By Grade:PK-31 K-18 1-28 2-38 3-39 4-36 5-37 6-36 7-12 8-34Phone:N/A3986 TOWNSHIP LINE RD, BETHLEHEM, PA 18020Distance from Subiect:6.6 MilesSchool Type:RegularAffiliation:UnknownGender:CoedStudent/ Homeroom Ratio:N/AStudent/ Homeroom Ratio:N/AStudent/ Homeroom Ratio:N/AStudent Homeroom Ratio:N/AStudent Homeroom Ratio:N/AStudent Homeroom Ratio:N/AStudent J By Grade:K-8Student K-8School Type:RegularRegularStudents:8Student By Grade:K-8Student Momoroom Ratio:N/AStudent Stone	17 N CONVENT AV	E, NAZARETH, PA 18064			Grades:	PK - 8
Students: 278 Student/Teacher Ratio: 14.9 to 1 Student/ Homeroom Ratio: N/A Mascot: N/A School Colors: Navy Navy Enrollment By Grade: Phone: N/A GAMBRIDGE DAY SCHOOL grades: Phone: N/A 3986 TOWNSHIP LINE RD, BETHLEHEM, PA 18020 Grades: KG - KG Distance from Subject: 6.6 Miles School Type: Regular Affiliation: Unknown Gender: Coed Student/ Homeroom Ratio: N/A Mascot: N/A School Colors: N/A Mascot: N/A Students: 8 Student/Teacher Ratio: 8.0 to 1 Student Homeroom Ratio: N/A Mascot: N/A School Colors: N/A Mascot: N/A Studenty ROAD 519, BLOOMSBURY, NJ 08804 Grades: 3 - 12 Distance from Subject: 6.6 Miles School Type: Regular Affiliation: Unknown Gender: Coed Students: 24 Student/Teacher Ratio: 6.2 to 1 Students: 24 Student/Teacher Ratio: 6.2 to 1	Distance from Sub	iect: 5.7 Miles	School Type:	Regular		
Student/ Homeroom Ratio: N/A Mascot: N/A School Colors: Navy Navy Enrollment By Grade: PK-31 K-18 1-28 2-38 3-39 4-36 5-37 6-36 7-12 8-34 CAMBRIDGE DAY SCHOOL Phone: N/A Grades: KG - KG 3986 TOWNSHIP LINE RD, BETHLEHEM, PA 18020 Grades: KG - KG Distance from Subiect: 6.6 Miles School Type: Regular Affiliation: Unknown Gender: Coed Student/ Homeroom Ratio: N/A Mascot: N/A School Colors: N/A Mascot: N/A Enrollment By Grade: K-8 Student/Teacher Ratio: 8.0 to 1 StepPING STONE SCHOOL Phone: (908) 995-1999 Grades: 3 - 12 45 COUNTY ROAD 519, BLOOMSBURY, NJ 08804 Grades: 3 - 12 Grades: 3 - 12 Distance from Subject: 6.6 Miles School Type: Regular Grades: 3 - 12 Distance from Subject: 6.6 Miles School Type: Regular Grades: 3 - 12 Distance from Subject: 6.6 Miles School Type: Regular Grades: 3 - 12	Affiliation:	Roman Catholic	Gender:	Coed		
School Colors: Navy Enrollment By Grade: PK-31 K-18 1-28 2-38 3-39 4-36 5-37 6-36 7-12 8-34 CAMBRIDGE DAY SCHOOL Phone: N/A 3986 TOWNSHIP LINE RD, BETHLEHEM, PA 18020 Grades: KG - KG Distance from Subject: 6.6 Miles School Type: Regular Affiliation: Unknown Gender: Coed Student/Facher Ratio: 8.0 to 1 Student/ Homeroom Ratio: N/A Mascot: N/A Enrollment By Grade: K-8 STEPPING STONE SCHOOL (908) 995-1999 45 COUNTY ROAD 519, BLOOMSBURY, NJ 08804 Grades: 3 - 12 Distance from Subject: 6.6 Miles School Type: Regular Affiliation: Unknown Gender: Coed Students: 24 Student/Teacher Ratio: 6.2 to 1 Mascot: N/A	Students:	278	Student/Teacher	Ratio: 14.9 t	o 1	
Enrollment By Grade: PK-31 K-18 1-28 2-38 3-39 4-36 5-37 6-36 7-12 8-34 CAMBRIDGE DAY SCHOOL 3986 TOWNSHIP LINE RD, BETHLEHEM, PA 18020 Distance from Subject: 6.6 Miles Affiliation: Unknown Gender: Coed Student/Teacher Ratio: 8.0 to 1 Student/Homeroom Ratio: N/A Enrollment By Grade: K-8 STEPPING STONE SCHOOL STEPPING STONE SCHOOL Grades: 3 - 12 Distance from Subject: 6.6 Miles School Type: Regular Grades: 3 - 12 Distance from Subject: 6.6 Miles School Type: Regular Affiliation: Unknown Gender: Coed Student/Teacher Ratio: 8.0 to 1 Student: STEPPING STONE SCHOOL Grades: Student: Coed	Student/ Homeroor	m Ratio: N/A	Mascot: N/A			
CAMBRIDGE DAY SCHOOL Phone: N/A 3986 TOWNSHIP LINE RD, BETHLEHEM, PA 18020 Grades: KG - KG Distance from Subject: 6.6 Miles School Type: Regular Affiliation: Unknown Gender: Coed Students: 8 Student/Teacher Ratio: 8.0 to 1 Student/ Homeroom Ratio: N/A Mascot: N/A School Colors: N/A Mascot: N/A Enrollment By Grade: K-8 Phone: (908) 995-1999 45 COUNTY ROAD 519, BLOOMSBURY, NJ 08804 Grades: 3 - 12 Distance from Subject: 6.6 Miles School Type: Regular Affiliation: Unknown Gender: Coed Students: 24 Student/Teacher Ratio: 6.2 to 1 Student/ Homeroom Ratio: N/A Mascot: N/A	School Colors:	Navy				
3986 TOWNSHIP LINE RD, BETHLEHEM, PA 18020 Distance from Subject: 6.6 Miles Affiliation: Unknown Students: 8 Student/Teacher Ratio: 8.0 to 1 Student/Homeroom Ratio: N/A Enrollment By Grade: K-8 STEPPING STONE SCHOOL STEPPING STONE SCHOOL Student/Teacher Ratio: 8.0 to 1 Mascot: N/A School Type: Regular Grades: 3 - 12 Distance from Subject: 6.6 Miles School Type: Regular Affiliation: Unknown Gender: Coed Student/Teacher Ratio: 6.2 to 1 Student/Homeroom Ratio: N/A Student/Homeroom Ratio: N/A Student/Homeroom Ratio: N/A	Enrollment By Gra	de: PK-31 K-18 1-28 2-38 3-39 4-36 5-37 6-36	7-12 8-34			
Distance from Subject: 6.6 Miles School Type: Regular Affiliation: Unknown Gender: Coed Students: 8 Student/Teacher Ratio: 8.0 to 1 Student/ Homeroom Ratio: N/A Mascot: N/A School Colors: N/A EnrolIment By Grade: K-8 STEPPING STONE SCHOOL Phone: (908) 995-1999 45 COUNTY ROAD 519, BLOOMSBURY, NJ 08804 Grades: 3 - 12 Distance from Subject: 6.6 Miles School Type: Regular Affiliation: Unknown Gender: Coed Student/Teacher Ratio: 6.2 to 1 Student/ Homeroom Ratio: N/A Mascot: N/A	CAMBRIDGE DAY	SCHOOL			Phone:	N/A
Affiliation: Unknown Gender: Coed Students: 8 Student/Teacher Ratio: 8.0 to 1 Student/ Homeroom Ratio: N/A Mascot: School Colors: N/A Mascot: Enrollment By Grade: K-8 STEPPING STONE SCHOOL Phone: (908) 995-1999 45 COUNTY ROAD 519, BLOOMSBURY, NJ 08804 Grades: 3 - 12 Distance from Subject: 6.6 Miles School Type: Regular Affiliation: Unknown Gender: Coed Students: 24 Student/Teacher Ratio: 6.2 to 1 Student/ Homeroom Ratio: N/A Mascot: N/A	3986 TOWNSHIP LI	NE RD, BETHLEHEM, PA 18020			Grades:	KG - KG
Students: 8 Student/Teacher Ratio: 8.0 to 1 Student/ Homeroom Ratio: N/A Mascot: N/A School Colors: N/A Mascot: N/A Enrollment By Grade: K-8 Fhone: (908) 995-1999 45 COUNTY ROAD 519, BLOOMSBURY, NJ 08804 Grades: 3 - 12 Distance from Subject: 6.6 Miles School Type: Regular Affiliation: Unknown Gender: Coed Students: 24 Student/Teacher Ratio: 6.2 to 1 Student/ Homeroom Ratio: N/A Mascot: N/A	Distance from Sub	iect: 6.6 Miles	School Type:	Regular		
Student/ Homeroom Ratio: N/A Mascot: N/A School Colors: N/A N/A Enrollment By Grade: K-8 STEPPING STONE SCHOOL Phone: (908) 995-1999 45 COUNTY ROAD 519, BLOOMSBURY, NJ 08804 Grades: 3 - 12 Distance from Subject: 6.6 Miles School Type: Regular Affiliation: Unknown Gender: Coed Students: 24 Student/Teacher Ratio: 6.2 to 1 Student/ Homeroom Ratio: N/A Mascot: N/A	Affiliation:	Unknown	Gender:	Coed		
School Colors: N/A Enrollment By Grade: K-8 STEPPING STONE SCHOOL Phone: (908) 995-1999 45 COUNTY ROAD 519, BLOOMSBURY, NJ 08804 Grades: 3 - 12 Distance from Subject: 6.6 Miles School Type: Regular Affiliation: Unknown Gender: Coed Students: 24 Student/Teacher Ratio: 6.2 to 1 Student/ Homeroom Ratio: N/A Mascot: N/A	Students:	8	Student/Teacher	Ratio: 8.0 to	1	
Enrollment By Grade: K-8 STEPPING STONE SCHOOL Phone: (908) 995-1999 45 COUNTY ROAD 519, BLOOMSBURY, NJ 08804 Grades: 3 - 12 Distance from Subject: 6.6 Miles School Type: Regular Affiliation: Unknown Students: 24 Student/Teacher Ratio: 6.2 to 1 Student/ Homeroom Ratio: N/A	Student/ Homerool	n Ratio: N/A	Mascot: N/A			
STEPPING STONE SCHOOL Phone: (908) 995-1999 45 COUNTY ROAD 519, BLOOMSBURY, NJ 08804 Grades: 3 - 12 Distance from Subject: 6.6 Miles School Type: Regular Affiliation: Unknown Gender: Coed Students: 24 Student/Teacher Ratio: 6.2 to 1 Student/ Homeroom Ratio: N/A Mascot: N/A	School Colors:	N/A				
45 COUNTY ROAD 519, BLOOMSBURY, NJ 08804 Grades: 3 - 12 Distance from Subject: 6.6 Miles School Type: Regular Affiliation: Unknown Gender: Coed Students: 24 Student/Homeroom Ratio: N/A	Enrollment By Gra	de: K-8				
Distance from Subject: 6.6 Miles School Type: Regular Affiliation: Unknown Gender: Coed Students: 24 Student/Teacher Ratio: 6.2 to 1 Student/ Homeroom Ratio: N/A Mascot: N/A	STEPPING STONE	SCHOOL			Phone:	(908) 995-1999
Affiliation: Unknown Gender: Coed Students: 24 Student/Teacher Ratio: 6.2 to 1 Student/ Homeroom Ratio: N/A Mascot: N/A	45 COUNTY ROAD	519, BLOOMSBURY, NJ 08804			Grades:	3 - 12
Students: 24 Student/Teacher Ratio: 6.2 to 1 Student/ Homeroom Ratio: N/A Mascot: N/A	Distance from Sub	iect: 6.6 Miles	School Type:	Regular		
Student/ Homeroom Ratio: N/A Mascot: N/A	Affiliation:	Unknown	Gender:	Coed		
	Students:	24	Student/Teacher	Ratio: 6.2 to	1	
School Colors: N/A	Student/ Homerool	m Ratio: N/A	Mascot: N/A			
	School Colors:	N/A				