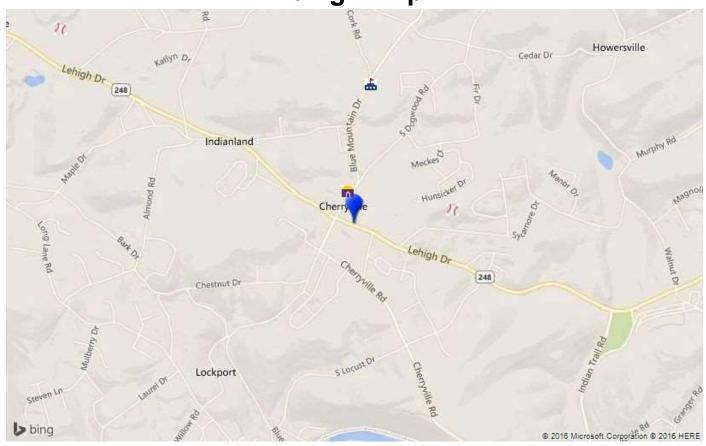


**Lehigh Twp** 



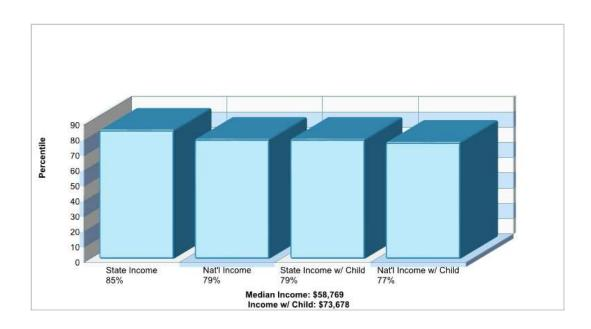


**Neighborhood Facts** 

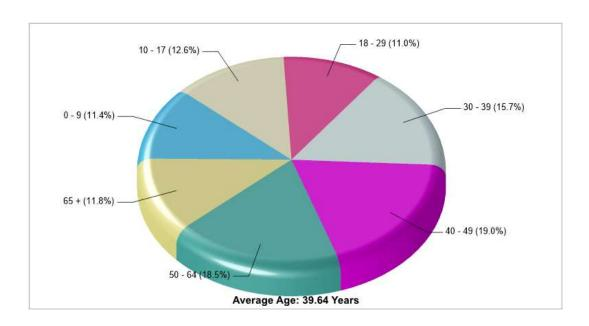
Lehigh Twp



Location: Lehigh Twp, PA Neighborhood Income

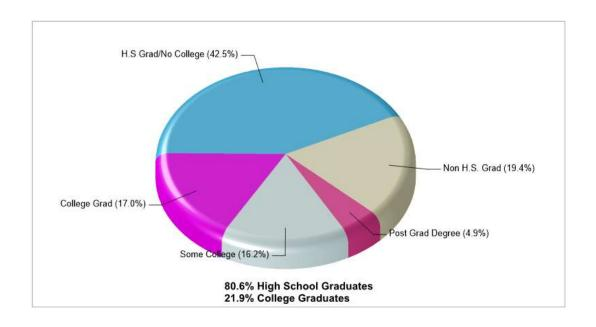


### Location: Lehigh Twp, PA Neighborhood Age Breakdown

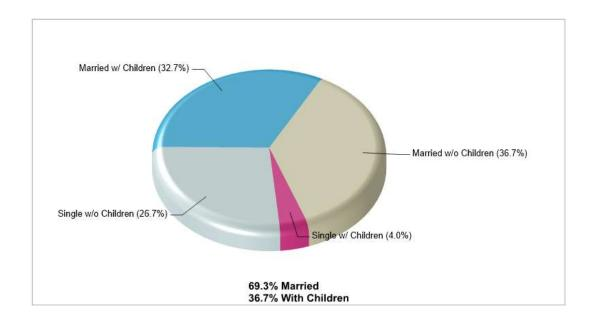




# Location: Lehigh Twp, PA Neighborhood Adult Education Level

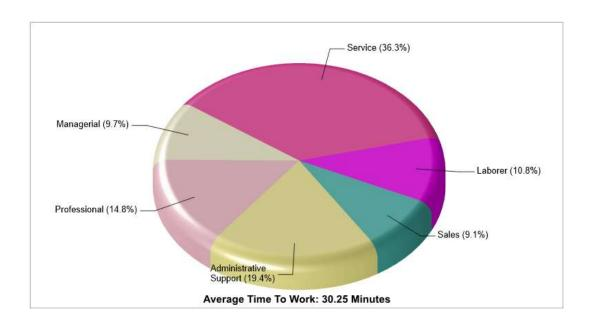


## Location: Lehigh Twp, PA Neighborhood Household Characteristics





### Location: Lehigh Twp, PA Neighborhood Employment

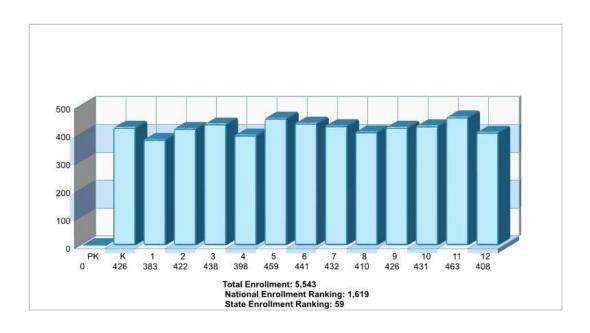




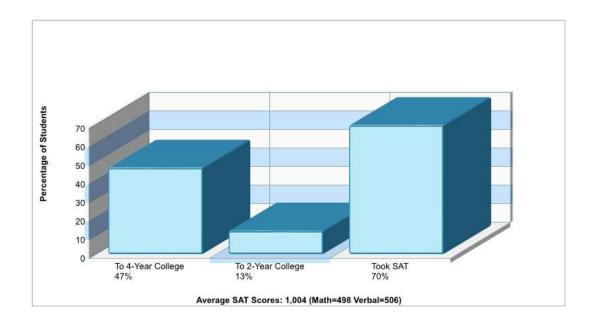
# **Lehigh Twp**



Location: Lehigh Twp, PA Student Enrollment By Grade

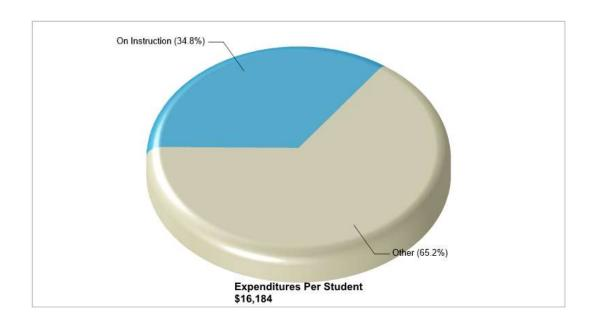


### Location: Lehigh Twp, PA High School Statistics

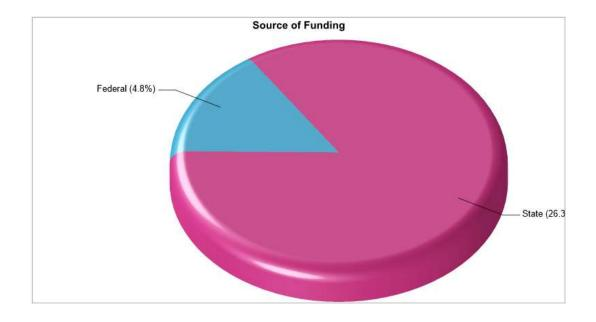




Location: Lehigh Twp, PA School Expenditures



Location: Lehigh Twp, PA School Funding





#### Public Schools for District

**LEHIGH TWP EL SCH** Phone: (610)767-1192 Grades: KG - 06

800 BLUE MOUNTAIN DR, WALNUTPORT, PA 18088

Distance from Subject: 0.7 Miles School Type: Regular Student/Teacher Ratio: 14.9 to 1 Students/Teachers: 627/42 Mascot: School Colors: Kelly Green Average SAT: N/A Graduates To 2-Year College: N/A Students Taking SAT: N/A Graduates To 4-Year College: N/A **National Merit Finalists:** Average ACT: N/A

Students Taking ACT: N/A

**Enrollment By Grade:** K-84 1-77 2-94 3-77 4-94 5-102 6-99

**NORTHAMPTON BOROUGH EL** Phone: (610)262-6430

1677 LINCOLN AVE, NORTHAMPTON, PA 18067 Grades: KG - 06

Distance from Subject: 5.1 Miles School Type: Regular Student/Teacher Ratio: 15.7 to 1 Students/Teachers: 1055/67 Mascot: Konkrete Kids School Colors: Orange Graduates To 2-Year College: N/A Average SAT: N/A Students Taking SAT: Graduates To 4-Year College: N/A N/A **National Merit Finalists:** Average ACT: N/A

Students Taking ACT: N/A

**Enrollment By Grade:** K-154 1-142 2-151 3-152 4-163 5-149 6-144

**NORTHAMPTON AREA HS** Phone: (610)262-7812

1619 LAUBACH AVE, NORTHAMPTON, PA 18067 Grades: 09 - 12

Distance from Subject: 5.1 Miles **School Type:** Regular Student/Teacher Ratio: 16.2 to 1 Students/Teachers: 1734/107 Mascot: Koncrete Kids **School Colors:** Orange Average SAT: 1004(Math 498 Verbal 506) Graduates To 2-Year College: 13% Graduates To 4-Year College: 47% Students Taking SAT: 70% **National Merit Finalists:** Average ACT: N/A N/A

Students Taking ACT: N/A

**Enrollment By Grade:** 9-426 10-431 11-463 12-408

**NORTHAMPTON MS** Phone: (610)262-7817

1617 LAUBACH AVE, NORTHAMPTON, PA 18067 Grades: 07 - 08

Distance from Subject: 5.2 Miles **School Type:** Regular Student/Teacher Ratio: 14.0 to 1 Students/Teachers: 842/60 Mascot: N/A **School Colors:** Black Graduates To 2-Year College: N/A Average SAT: N/A Students Taking SAT: N/A Graduates To 4-Year College: N/A Average ACT: N/A **National Merit Finalists:** N/A

Students Taking ACT: N/A **Enrollment By Grade:** 7-432 8-410

MOORE TWP EL SCH Phone: (610)837-1859

2835 MOUNTAIN VIEW DR, BATH, PA 18014 Grades: KG - 06

Distance from Subject: 5.7 Miles School Type: Regular Students/Teachers: 640/45 Student/Teacher Ratio: 14.2 to 1 Mascot: Children **School Colors:** Red Average SAT: N/A Graduates To 2-Year College: N/A





#### **Public Schools for District**

Students Taking SAT:N/AGraduates To 4-Year College:N/AAverage ACT:N/ANational Merit Finalists:N/A

Students Taking ACT: N/A

Enrollment By Grade: K-92 1-78 2-91 3-108 4-67 5-106 6-98

 GEORGE WOLF EL SCH
 Phone:
 (610)837-1833

 300 ALLEN ST, BATH, PA 18014
 Grades:
 KG - 06

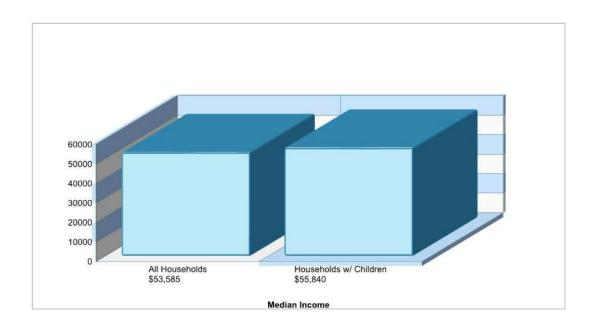
Distance from Subject: 8.2 Miles School Type: Regular Student/Teacher Ratio: 14.3 to 1 Students/Teachers: 645/45 Mascot: Wolves **School Colors:** Royal Average SAT: N/A Graduates To 2-Year College: N/A Students Taking SAT: N/A Graduates To 4-Year College: N/A N/A **National Merit Finalists:** N/A Average ACT:

Students Taking ACT: N/A

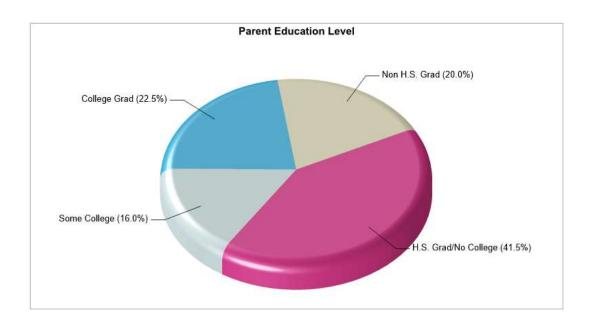
Enrollment By Grade: K-96 1-86 2-86 3-101 4-74 5-102 6-100



Location: Lehigh Twp, PA Household Income



# Location: Lehigh Twp, PA Parent Education Level





#### **Private Schools**

BETHLEHEM CHRISTIAN SCHOOL BLUE MOUNTIAN

Phone: N/A Grades: KG - 6

675 BLUE MOUNTAIN DR, CHERRYVILLE, PA 18035

School Type: Regular Gender: Coed

Distance from Subiect: 0.2 Miles
Affiliation: Christian
Students: 31

Student/Teacher Ratio: 7.0 to 1

Student/ Homeroom Ratio:  $\,$  N/A

Mascot: N/A

School Colors: N/A

Enrollment By Grade: K-5 1-8 2-1 4-7 5-5 6-5

CONCORDIA LUTHERAN CHURCH & SCHOOL Phone: (610) 691-7625

3285 PHEASANT DR, NORTHAMPTON, PA 18067 Grades: PK - 8

 Distance from Subject: 3.8 Miles
 School Type:
 Regular

 Affiliation:
 Lutheran Church - Missouri Synod
 Gender:
 Coed

Students: 61 Student/Teacher Ratio: 6.4 to 1
Student/ Homeroom Ratio: N/A Mascot: N/A

School Colors: N/A

Enrollment By Grade: PK-10 K-5 1-8 2-6 3-5 4-8 5-6 6-7 7-5 8-8

ST JOHN NEUMANN REGIONAL SCHOOL Phone: N/A

259 LAFAYETTE AVE, PALMERTON, PA 18071 Grades: KG - 8

Distance from Subject:5.3 MilesSchool Type:RegularAffiliation:Roman CatholicGender:CoedStudents:79Student/Teacher Ratio:8.9 to 1

Student/ Homeroom Ratio: N/A School Colors: N/A Mascot: N/A

Enrollment By Grade: K-11 1-10 2-10 3-6 4-10 5-8 6-8 7-9 8-7

GOOD SHEPHERD CATHOLIC SCHOOL Phone: (610) 262-9171

1300 NEWPORT AVE, NORTHAMPTON, PA 18067 Grades: PK - 8

Distance from Subject:5.6 MilesSchool Type:RegularAffiliation:Roman CatholicGender:CoedStudents:280Student/Teacher Ratio:16.7 to 1

Student/ Homeroom Ratio: N/A Mascot: N/A

School Colors: Royal

Enrollment By Grade: PK-34 K-23 1-36 2-35 3-37 4-32 5-29 6-41 7-29 8-18

LEHIGH VALLEY SDA SCHOOL Phone: (610) 799-2341

3950 MECHANICSVILLE RD, WHITEHALL, PA 18052 Grades: PK - 8

 Distance from Subject: 7.3 Miles
 School Type:
 Regular

 Affiliation:
 Seventh-Day Adventist
 Gender:
 Coed

 Students:
 52
 Student/Teacher Ratio: 11.3 to 1

Student/ Homeroom Ratio: N/A Mascot: N/A

School Colors: Navy

Enrollment By Grade: PK-7 K-9 1-10 2-5 3-4 4-8 5-3 6-7 7-3 8-3

**ST STEPHENS SCHOOL**3900 MECHANICSVILLE RD, WHITEHALL, PA 18052

Phone: N/A

Grades: PK - KG

Distance from Subject: 7.5 MilesSchool Type:RegularAffiliation:EpiscopalGender:Coed



#### **Private Schools**

Students: 18 Student/Teacher Ratio: 18.0 to 1

Student/ Homeroom Ratio: N/A Mascot: N/A

School Colors: N/A
Enrollment By Grade: PK-174 K-18

**BRIDGEWAY ACADEMY**334 2ND ST, CATASAUQUA, PA 18032 **Phone:** N/A **Grades:** PK - 12

Distance from Subject: 7.7 MilesSchool Type:RegularAffiliation:ChristianGender:CoedStudents:753Student/Teacher Ratio: 79.3 to 1

Student/ Homeroom Ratio: N/A Mascot: N/A

School Colors: N/A

Enrollment By Grade: PK-3 K-39 1-31 2-28 3-31 4-22 5-31 6-59 7-51 8-59 9-112 10-107 11-102 12-81

LEHIGH VALLEY CHRISTIAN HIGH SCHOOL Phone: (610) 821-9443

330 HOWERTOWN RD, CATASAUQUA, PA 18032 Grades: 9 - 12

 Distance from Subject: 7.8 Miles
 School Type:
 Regular

 Affiliation:
 Christian
 Gender:
 Coed

 Students:
 131
 Student/Teacher Ratio: 10.5 to 1

Student/ Homeroom Ratio: N/A Mascot: Cougars

School Colors: Red

Enrollment By Grade: 9-38 10-28 11-27 12-38

SACRED HEART OF JESUS PARISH SCHOOL Phone: (610) 837-6391

115 WASHINGTON ST, BATH, PA 18014 Grades: PK - 8

Distance from Subject:7.9 MilesSchool Type:RegularAffiliation:Roman CatholicGender:CoedStudents:105Student/Teacher Ratio:9.1 to 1

Student/ Homeroom Ratio: N/A Mascot: Cougars

School Colors: Navy
Enrollment By Grade: PK-9 K-6 1-11 2-11 3-9 4-13 5-15 6-11 7-16 8-13

MANARAH ISLAMIC ACADEMYPhone:N/A1988 SCHADT AVE, WHITEHALL, PA 18052Grades:PK - 5

Distance from Subject: 8.2 Miles

School Type: Regular

Affiliation: Islamic

Gender: Coed

Students: 89

Student/Teacher Ratio: 7.5 to 1

Student/ Homeroom Ratio: N/A Mascot: N/A

School Colors: N/A

Enrollment By Grade: PK-11 K-24 1-19 2-22 3-10 4-5 5-8

KIDS PEACE ATHLETE CENTER SCHOOL Phone: (610) 799-8054

5300 KIDS PEACE DR, OREFIELD, PA 18069 Grades: 7 - 12

Distance from Subject:8.3 MilesSchool Type:RegularAffiliation:UnknownGender:CoedStudents:95Student/Teacher Ratio:5.3 to 1

Student/ Homeroom Ratio: N/A Mascot: N/A

School Colors: N/A

Enrollment By Grade: 7-8 8-15 9-24 10-19 11-18 12-11





#### **Private Schools**

**CENTENNIAL SCHOOL LEHIGH UNIV**2196 AVENUE C, BETHLEHEM, PA 18017 **Phone:** N/A **Grades:** 1 - 12

Distance from Subject:9.0 MilesSchool Type:RegularAffiliation:UnknownGender:CoedStudents:69Student/Teacher Ratio:3.6 to 1

Student/ Homeroom Ratio: N/A Mascot: N/A

School Colors: N/A

Enrollment By Grade: 1-3 2-1 3-4 4-3 5-7 6-7 7-6 8-12 9-8 10-3 11-6 12-9

A CHILDRENS PLACE LEARNING CENTER

719 ROBLE RD, ALLENTOWN, PA 18109

Phone: N/A

Grades: PK - KG

Distance from Subject:9.0 MilesSchool Type:RegularAffiliation:UnknownGender:CoedStudents:14Student/Teacher Ratio:12.7 to 1

Student/ Homeroom Ratio: N/A Mascot: N/A

School Colors: N/A
Enrollment By Grade: PK-11 K-14

ST ELIZABETH REGIONAL SCHOOL Phone: (610) 264-0143

433 PERSHING BLVD, WHITEHALL, PA 18052 Grades: PK - 8

 Distance from Subject:
 9.2 Miles
 School Type:
 Regular

 Affiliation:
 Roman Catholic
 Gender:
 Coed

 Students:
 178
 Student/Teacher Ratio:
 18.5 to 1

Student/ Homeroom Ratio: N/A Mascot: N/A

School Colors: Royal

Enrollment By Grade: PK-37 K-13

Enrollment By Grade: PK-30 K-26 1-26 2-20 3-21 4-18 5-15 6-19 7-16 8-17

CHESTERBROOK ACADEMY Phone: (610) 974-9100

1550 VALLEY CENTER PKWY # 200, BETHLEHEM, PA 18017 Grades: PK - 4

 Distance from Subject:
 9.6 Miles
 School Type:
 Regular

 Affiliation:
 Unknown
 Gender:
 Coed

 Students:
 16
 Student/Teacher Ratio:
 16.0 to 1

Student/ Homeroom Ratio: N/A Mascot: N/A

School Colors: N/A
Enrollment By Grade: PK-48 K-4

LITTLE PEOPLE DAYCARE SCHOOL Phone: (610) 776-0655

1325 FAIRMONT ST, WHITEHALL, PA 18052 Grades: PK - KG

Distance from Subject:9.6 MilesSchool Type:RegularAffiliation:UnknownGender:CoedStudents:13Student/Teacher Ratio:13.0 to 1

Student/ Homeroom Ratio: N/A Mascot: N/A

School Colors: N/A

LIFESPAN SCHOOL & DAYCARE Phone: (610) 435-7833

1651 N CEDAR CREST BLVD STE 103, ALLENTOWN, PA 18104 Grades: KG - KG

Distance from Subject:9.7 MilesSchool Type:RegularAffiliation:UnknownGender:CoedStudents:12Student/Teacher Ratio:12.0 to 1



(610) 437-0721

PK - 8

### **Private Schools**

Student/ Homeroom Ratio: N/A Mascot: N/A

School Colors: Enrollment By Grade: K-12

THE CUDDLE ZONE LEARNING CENTER Phone: N/A 445 ALLENTOWN DR, ALLENTOWN, PA 18109 Grades: PK - KG

Distance from Subject: 9.7 Miles School Type: Regular Affiliation: Unknown Gender: Coed Students: 12 Student/Teacher Ratio: 12.0 to 1

Student/ Homeroom Ratio: N/A Mascot: N/A

School Colors: N/A Enrollment By Grade: PK-104 K-12

Enrollment By Grade: K-8

**CREATIVE KIDS CLUB** Phone: N/A 90 S COMMERCE WAY STE 480, BETHLEHEM, PA 18017 Grades: KG - KG

Distance from Subject: 9.8 Miles School Type: Regular Affiliation: Gender: Coed Unknown

Students: Student/Teacher Ratio: 8.0 to 1

Student/ Homeroom Ratio: N/A Mascot: N/A School Colors:

**JEWISH DAY SCHOOL OF THE LEHIGH VALLEY** Phone: 2313 W PENNSYLVANIA ST, ALLENTOWN, PA 18104 Grades:

Distance from Subject: 10.0 Miles School Type: Regular Affiliation: Gender: Jewish Coed Students: 71 Student/Teacher Ratio: 5.9 to 1

Student/ Homeroom Ratio: N/A Mascot: N/A School Colors:

Enrollment By Grade: PK-15 K-12 1-11 2-13 3-9 4-4 5-9 6-3 7-6 8-4

Royal

© Homes Media Solutions

# **Housing Information**



### **Recent Home Sales**

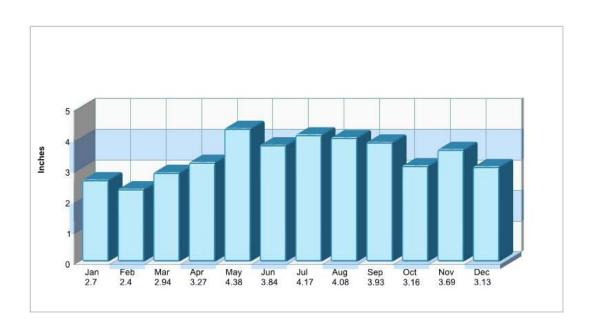
# **Housing Information**



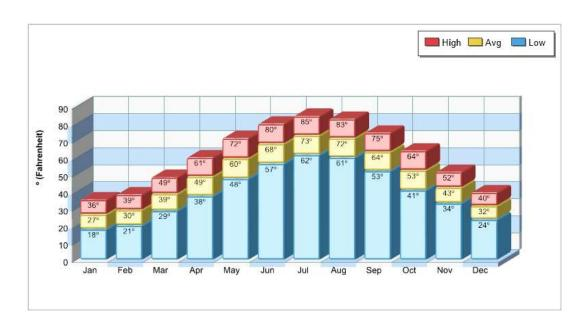
Location: Lehigh Twp, PA Home Sales Pricing Pattern



Average Precipitation
Measured at PALMERTON (elevation: 410ft.)



Temperature
Measured at PALMERTON (elevation: 410ft.)





**Houses of Worship** 

# Lehigh Twp

# **Houses of Worship**



## **Houses of Worship**

| NORTHAMPTON ASSEMBLY OF GOD CHERRYVILLE RD Northampton, PA 18067 Denomination: Assembly of God Churches       | Phone:<br>Distance from Subject: | 6102625645<br>1.61 miles |
|---|----------------------------------|--------------------------|
| FAITH REFORMED CHURCH OF CHRST 4394 W MOUNTAIN VIEWMAnutport, PA 18088  Denomination: Churches of Christ      | Phone:<br>Distance from Subject: | 6107673505<br>2.10 miles |
| CHURCH ST NICHOLAS  1152 Oak Rd Walnutport, PA 18088  Denomination: Churches, Denomination Unknown            | Phone:<br>Distance from Subject: | 6107673107<br>2.20 miles |
| E C TRINITY CHURCH  4647 LEHIGH DR Walnutport, PA 18088  Denomination: Covenant & Evangelical Churches        | Phone:<br>Distance from Subject: | 6107671167<br>2.36 miles |
| ZIONS STONE UNITED CHRCH CHRST 51 CHURCH RD Northampton, PA 18067  Denomination: Churches of Christ           | Phone:<br>Distance from Subject: | 6102621133<br>2.51 miles |
| CHRIST UCC WALNUTPORT  309 MAIN ST Walnutport, PA 18088  Denomination: Churches of Christ                     | Phone:<br>Distance from Subject: | 6107671601<br>3.16 miles |
| CALVARY BIBLE FELLOWSHIP CHRCH 233 MAIN ST Walnutport, PA 18088  Denomination: Churches, Denomination Unknown | Phone:<br>Distance from Subject: | 6107677447<br>3.21 miles |
| SALEM UNITED METHODIST CHURCH  BLUE MOUNTAIN DR Danielsville, PA 18038  Denomination: Methodist Churches      | Phone:<br>Distance from Subject: | 6107678003<br>3.63 miles |
| CHRIST CHURCH LITTLE MOORE 913 S MINK RD Danielsville, PA 18038  Denomination: Churches of Christ             | Phone:<br>Distance from Subject: | 6108376051<br>3.67 miles |
| GOOD SHEPHERD LUTH CHURCH 1335 OLD CARRIAGE RDNorthampton, PA 18067 Denomination: Lutheran Churches           | Phone:<br>Distance from Subject: | 6102629517<br>3.74 miles |
| JEHOVAHS WITNESSES KNGDM HALL 8110 PA ROUTE 873 Slatington, PA 18080 Denomination: Jehovahs Witnesses         | Phone:<br>Distance from Subject: | 6107673402<br>3.79 miles |
| LIGHTHOUSE EC CHURCH 209 2nd St Slatington, PA 18080  | Phone:<br>Distance from Subject: | 6107602090<br>3.89 miles |

# **Houses of Worship**



### **Houses of Worship**

| Denomination: Churches, Denomination Unknown |                        |            |
|--|------------------------|------------|
| ST JOHN'S LUTHERAN CHURCH                    | Phone:                 | 6107676361 |
| 40 2ND ST Slatington, PA 18080               | Distance from Subject: | 3.92 miles |
| Denomination: Lutheran Churches              |                        |            |
| ST JOHNS UNITED CHURCH CHRST                 | Phone:                 | 6107675554 |
| 15 S 2ND ST Slatington, PA 18080             | Distance from Subject: | 3.93 miles |
| <b>Denomination:</b> Churches of Christ      |                        |            |
| SLATINGTON FIRST BAPT CHURCH                 | Phone:                 | 6107676276 |
| 509 Main St Slatington, PA 18080             | Distance from Subject: | 3.94 miles |
| <b>Denomination:</b> Baptist Churches        |                        |            |
| BETHEL UCC CHURCH                            | Phone:                 | 6107671898 |
| 4TH & FRANKLIN Slatington, PA 18080          | Distance from Subject: | 4.01 miles |
| <b>Denomination:</b> Churches of Christ      |                        |            |
| EMMANUEL EVNGLCL LUTH CHRCH                  | Phone:                 | 6108371741 |
| 3175 VALLEY VIEW DR Bath, PA 18014           | Distance from Subject: | 4.13 miles |
| Denomination: Lutheran Churches              |                        |            |
| U C FRIEDENS C CHURCH                        | Phone:                 | 6107670627 |
| 7227 PA ROUTE 873 Slatington, PA 18080       | Distance from Subject: | 4.30 miles |
| <b>Denomination:</b> Churches of Christ      |                        |            |
| ST PAUL'S UNION CHURCH                       | Phone:                 | 6102624449 |
| 5150 2ND ST Whitehall, PA 18052              | Distance from Subject: | 4.63 miles |
| Denomination: Churches, Denomination Unknown |                        |            |
| UNITED PRESBYTERIAN CHR PRSCHL               | Phone:                 | 6107676546 |

Distance from Subject:

4.74 miles

6750 Pa Route 873

**Denomination:** Presbyterian Churches

Slatington, PA 18080

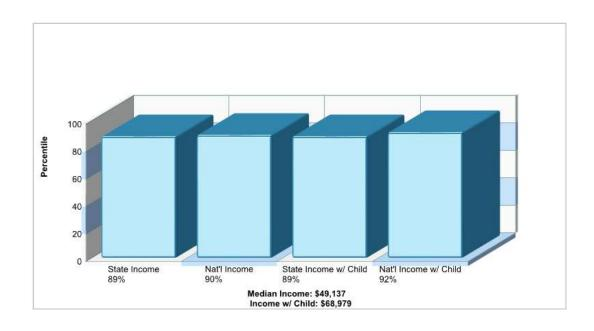


**County Facts** 

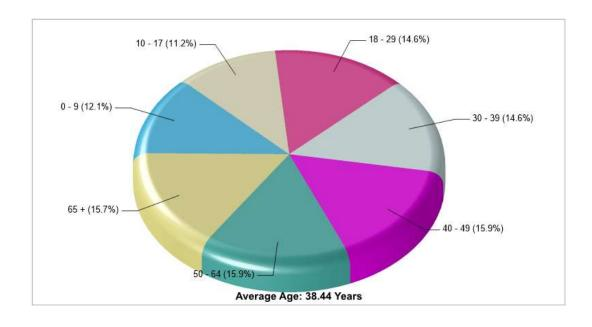
# **Lehigh Twp**



Location: Lehigh Twp, PA
County Income

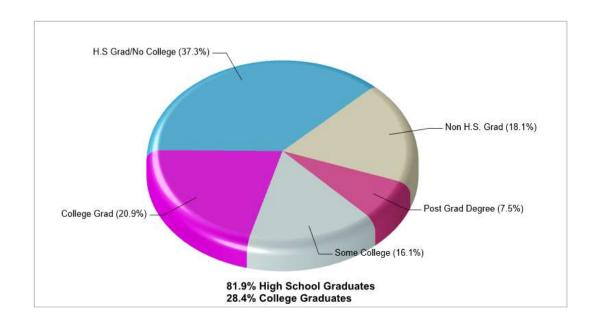


# Location: Lehigh Twp, PA County Age Breakdown

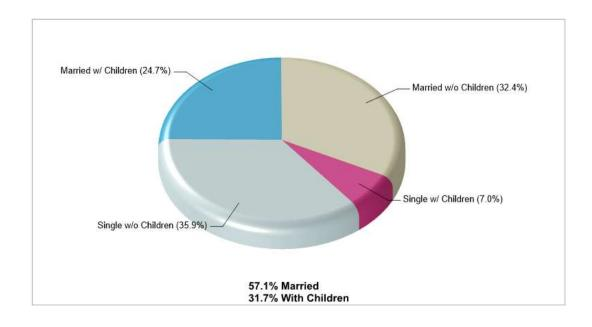




# Location: Lehigh Twp, PA County Adult Education Level



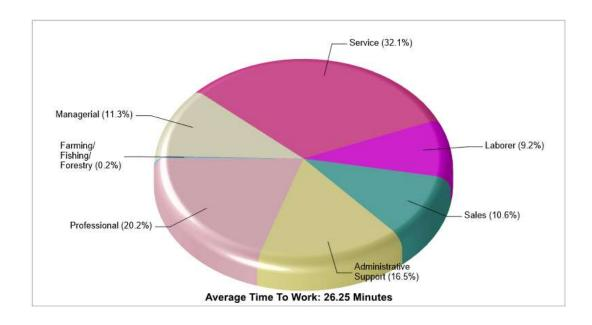
## Location: Lehigh Twp, PA County Household Characteristics



## **County Facts**



# Location: Lehigh Twp, PA County Employment



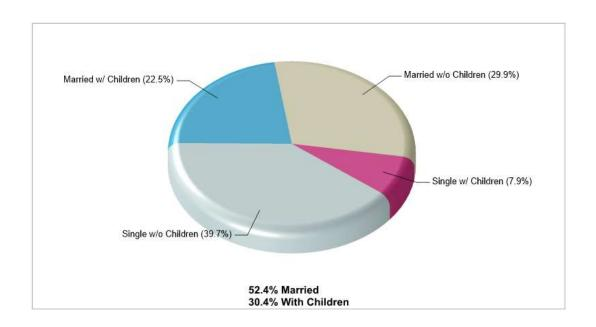


**State Facts** 

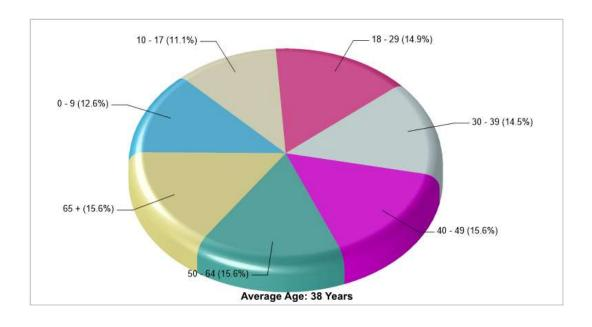
# **Lehigh Twp**



Location: Lehigh Twp, PA
State Household Characteristics

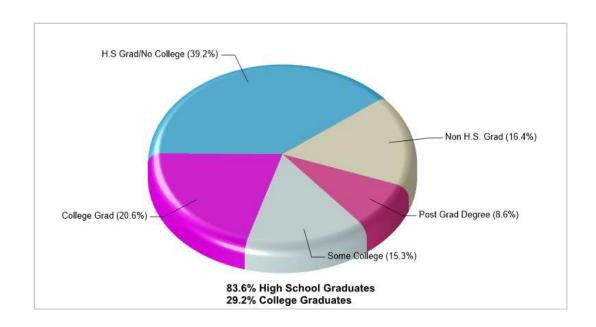


### Location: Lehigh Twp, PA State Age Breakdown





Location: Lehigh Twp, PA State Adult Education Level



#### Location: Lehigh Twp, PA State Employment

