

Lower Towamensing



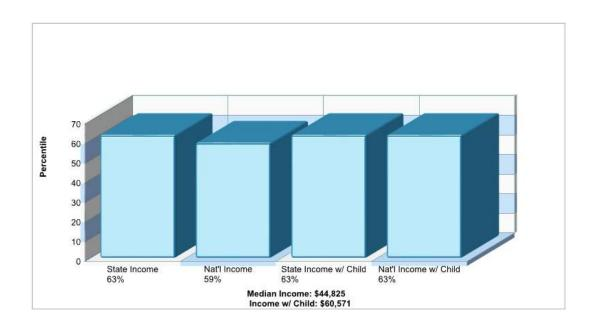


Neighborhood Facts

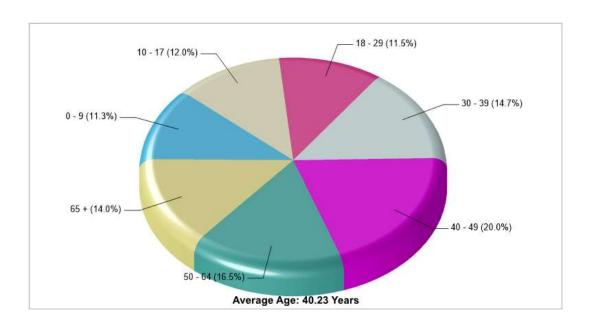
Lower Towamensing



Location: Lower Towamensing, PA Neighborhood Income

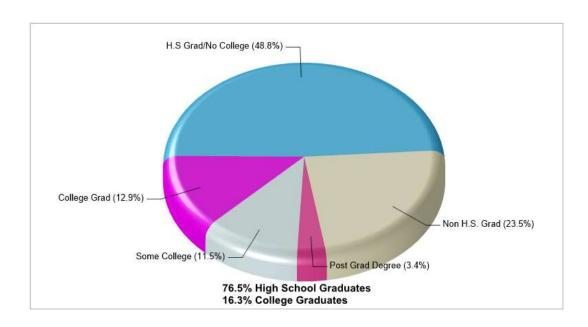


Location: Lower Towamensing, PA Neighborhood Age Breakdown

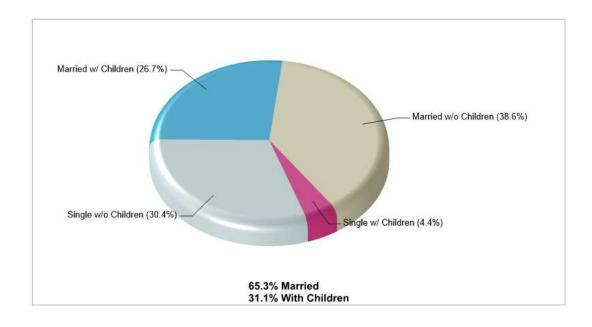




Location: Lower Towamensing, PA Neighborhood Adult Education Level



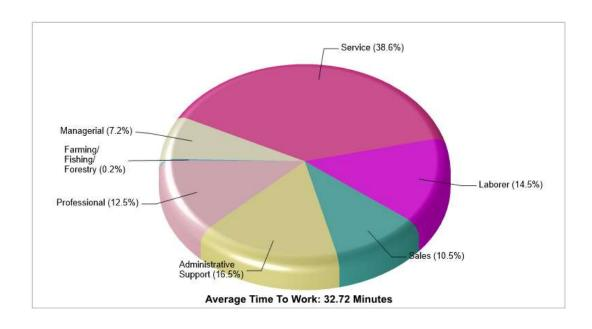
Location: Lower Towamensing, PA Neighborhood Household Characteristics



Neighborhood Facts



Location: Lower Towamensing, PA Neighborhood Employment



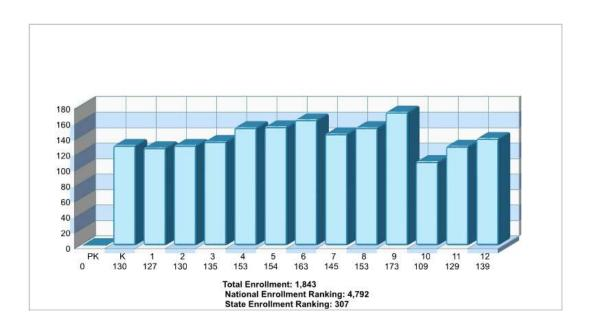


School Information

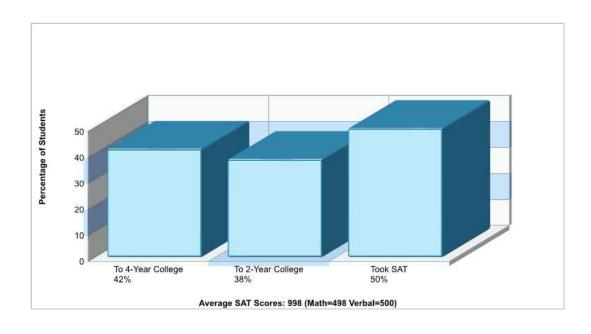
Lower Towamensing



Location: Lower Towamensing, PA Student Enrollment By Grade

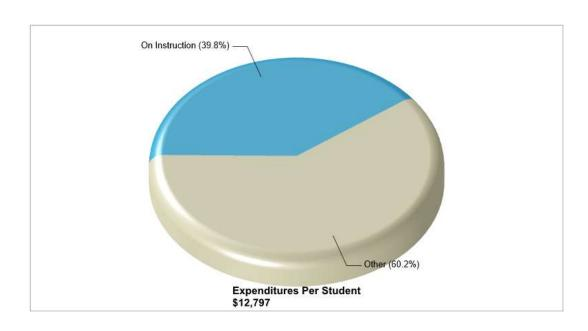


Location: Lower Towamensing, PA High School Statistics

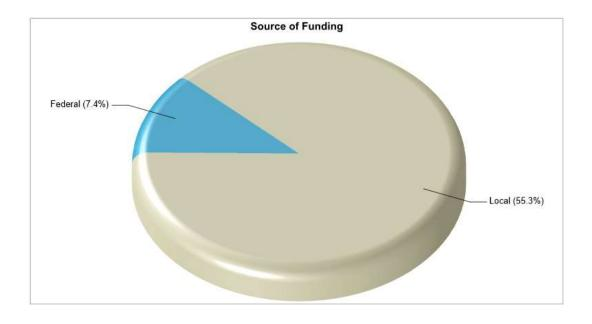




Location: Lower Towamensing, PA School Expenditures



Location: Lower Towamensing, PA School Funding



School Information



Public Schools for District

PALMER FRANKLIN EDUCATION CENTER

Phone: (610)826-4914

Grades: KG - 01

680 FOURTH ST. PALMERTON, PA 18071

Distance from Subject: 1.1 Miles School Type: Regular Student/Teacher Ratio: 18.9 to 1 Students/Teachers: 170/9 Mascot: N/A **School Colors:** N/A Average SAT: N/A Graduates To 2-Year College: N/A Graduates To 4-Year College: N/A Students Taking SAT: N/A Average ACT: N/A **National Merit Finalists:**

Students Taking ACT: N/A **Enrollment By Grade:** K-83 1-87

PALMERTON AREA HS Phone: (610)826-3155

School Type:

Students/Teachers:

School Colors:

Grades: 09 - 12

3525 FIRELINE RD, PALMERTON, PA 18071

Distance from Subject: 1.1 Miles

Student/Teacher Ratio: 17.2 to 1 Mascot: N/A 998(Math 498 Verbal 500) Average SAT:

Students Taking SAT: 50% Average ACT:

Students Taking ACT:

Enrollment By Grade: 9-173 10-109 11-129 12-139 Graduates To 4-Year College: 42% **National Merit Finalists:**

Graduates To 2-Year College: 38%

Regular

550/32

Roval

PALMERTON AREA JHS Phone: (610)826-2492

3529 FIRELINE RD, PALMERTON, PA 18071 Grades: 07 - 08

Distance from Subject: 1.1 Miles **School Type:** Regular Student/Teacher Ratio: 15.7 to 1 Students/Teachers: 298/19 Mascot: N/A **School Colors:** Royal Average SAT: N/A Graduates To 2-Year College: N/A Graduates To 4-Year College: N/A Students Taking SAT: N/A **National Merit Finalists:** Average ACT: N/A N/A

Students Taking ACT: N/A **Enrollment By Grade:** 7-145 8-153

S S PALMER EL SCH Phone: (610)826-7538

298 LAFAYETTE AVE, PALMERTON, PA 18071 Grades: 02 - 06

Distance from Subject: 1.4 Miles **School Type:** Regular Student/Teacher Ratio: 18.4 to 1 Students/Teachers: 460/25 Mascot: Blue Bombers **School Colors:** Royal Graduates To 2-Year College: N/A Average SAT: N/A Students Taking SAT: Graduates To 4-Year College: N/A N/A Average ACT: N/A **National Merit Finalists:** N/A

Students Taking ACT: N/A

Enrollment By Grade: 2-76 3-92 4-90 5-90 6-112

TOWAMENSING EL SCH Phone: (610)681-4024

7920 INTERCHANGE RD, LEHIGHTON, PA 18235 Grades: KG - 06

Distance from Subject: 4.2 Miles School Type: Regular Students/Teachers: 362/23 Student/Teacher Ratio: 15.7 to 1 Mascot: **Bombers School Colors:** Royal Average SAT: N/A Graduates To 2-Year College: N/A



School Information



Public Schools for District

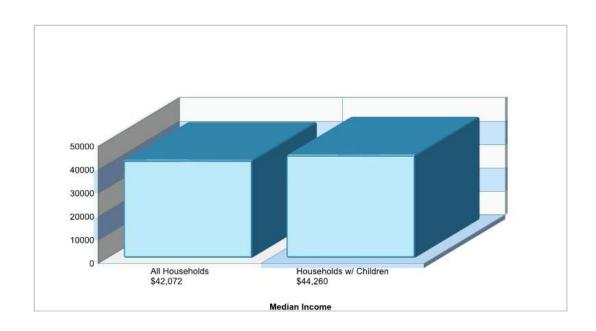
Students Taking SAT:N/AGraduates To 4-Year College:N/AAverage ACT:N/ANational Merit Finalists:N/A

Students Taking ACT: N/A

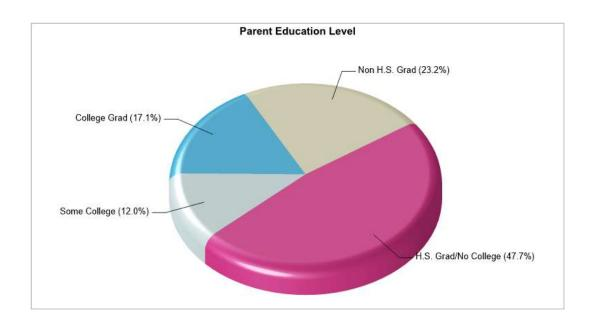
Enrollment By Grade: K-47 1-40 2-54 3-43 4-63 5-64 6-51



Location: Lower Towamensing, PA Household Income



Location: Lower Towamensing, PA Parent Education Level



School Information



N/A

KG - 8

Private Schools

ST JOHN NEUMANN REGIONAL SCHOOL
259 LAFAYETTE AVE. PALMERTON. PA 18071
Grades:

Distance from Subject:1.5 MilesSchool Type:RegularAffiliation:Roman CatholicGender:CoedStudents:79Student/Teacher Ratio:8.9 to 1

Student/ Homeroom Ratio: N/A Mascot: N/A

School Colors: N/A

Enrollment By Grade: K-11 1-10 2-10 3-6 4-10 5-8 6-8 7-9 8-7

BETHLEHEM CHRISTIAN SCHOOL BLUE MOUNTIAN675 BLUE MOUNTAIN DR, CHERRYVILLE, PA 18035

Frades: KG - 6

675 BLUE MOUNTAIN DR, CHERRYVILLE, PA 18035 Grades:

Distance from Subject: 4.7 Miles School Type: Regular

Affiliation: Christian Gender: Coed
Students: 31 Student/Teacher Ratio: 7.0 to 1

Student/ Homeroom Ratio: N/A Mascot: N/A School Colors: N/A

Enrollment By Grade: K-5 1-8 2-1 4-7 5-5 6-5

LIGHTHOUSE BAPTIST SCHOOL Phone: (610) 377-0641

1349 GREEN ST, LEHIGHTON, PA 18235 Grades: KG - 12

 Distance from Subject:
 5.1 Miles
 School Type:
 Regular

 Affiliation:
 Baptist
 Gender:
 Coed

 Students:
 38
 Student/Teacher Ratio:
 8.6 to 1

Student/ Homeroom Ratio: N/A Mascot: N/A

School Colors: N/A

Enrollment By Grade: K-6 1-3 2-6 3-3 4-3 5-1 6-4 8-1 9-6 11-2 12-3

BHA ACADEMY

325 ALUM ST, LEHIGHTON, PA 18235

Phone: N/A

Grades: KG - 6

325 ALUM ST, LEHIGHTON, PA 18235

Distance from Subject: 6.7 Miles

School Type: Regular

Affiliations University Condenses

Affiliation: Unknown Gender: Coed
Students: 28 Student/Teacher Ratio: 2.7 to 1

Student/ Homeroom Ratio: N/A Mascot: N/A School Colors: N/A

School Colors: N/A Enrollment By Grade: K-2 1-1 2-4 3-5 4-4 5-4 6-8

EDUCARE OF PA Phone: (610) 379-5461

413 BRIDGE ST, WEISSPORT, PA 18235 Grades: 7 - 12

Distance from Subiect:6.7 MilesSchool Type:RegularAffiliation:UnknownGender:CoedStudents:22Student/Teacher Ratio:7.3 to 1

Student/ Homeroom Ratio: N/A Mascot: N/A

School Colors: N/A

Enrollment By Grade: 7-4 8-5 9-3 10-4 11-3 12-3

PACKER RIDGE ACADEMYPhone:N/A50 MAUCH CHUNK ST, LEHIGHTON, PA 18235Grades:7 - 12

Distance from Subject: 7.2 Miles School Type: Regular
Affiliation: Unknown Gender: Coed

School Information



(610) 691-7625

Private Schools

Students: 39 Student/Teacher Ratio: 9.8 to 1
Student/ Homeroom Ratio: N/A Mascot: N/A

Student/ Homeroom Ratio: N/A School Colors: N/A

Enrollment By Grade: 7-3 8-9 9-9 10-6 11-8 12-4

CONCORDIA LUTHERAN CHURCH & SCHOOL

Phone:

3285 PHEASANT DR, NORTHAMPTON, PA 18067 Grades: PK - 8

 Distance from Subiect:
 7.9 Miles
 School Type:
 Regular

 Affiliation:
 Lutheran Church - Missouri Synod
 Gender:
 Coed

 Students:
 61
 Student/Teacher Ratio:
 6.4 to 1

Student/ Homeroom Ratio: N/A
School Colors: N/A

Enrollment By Grade: PK-10 K-5 1-8 2-6 3-5 4-8 5-6 6-7 7-5 8-8

ST JOSEPH REGIONAL ACADEMY Phone: (570) 325-3186

Mascot: N/A

25 W 6TH ST, JIM THORPE, PA 18229 Grades: KG - 8

 Distance from Subject:
 8.7 Miles
 School Type:
 Regular

 Affiliation:
 Roman Catholic
 Gender:
 Coed

 Students:
 123
 Student/Teacher Ratio:
 12.9 to 1

Student/ Homeroom Ratio: N/A Mascot: Hammens School Colors: Royal

Enrollment By Grade: K-11 1-14 2-14 3-19 4-8 5-15 6-14 7-14 8-14

Housing Information



Recent Home Sales

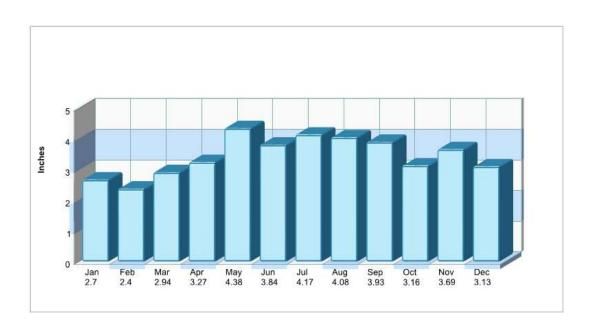
Housing Information



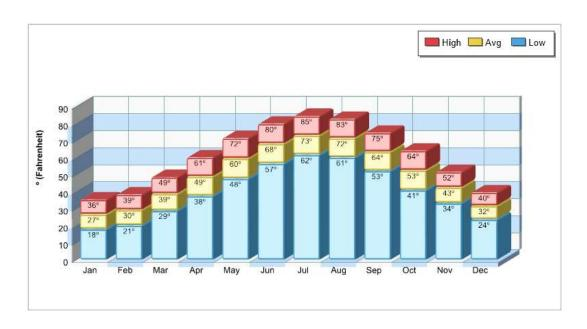
Location: Lower Towamensing, PA Home Sales Pricing Pattern



Average Precipitation
Measured at PALMERTON (elevation: 410ft.)



Temperature
Measured at PALMERTON (elevation: 410ft.)





Houses of Worship

Lower Towamensing

Houses of Worship



Houses of Worship

	•	
ST JOHNS UNITED CHRCH CHRST 891 COLUMBIA AVE Palmerton, PA 18071 Denomination: Churches of Christ	Phone: Distance from Subject:	6108262050 0.32 miles
PALMERTON UNTD METHDST CHRCH	Phone:	6108262577
813 DELAWARE AVE Palmerton, PA 18071 Denomination: Methodist Churches	Distance from Subject:	0.56 miles
CALVARY'S LIGHT FELLOWSHIP	Phone:	6108264972
661 DELAWARE AVE Palmerton, PA 18071 Denomination: Churches of God	Distance from Subject:	0.79 miles
FIRST UNITED CHURCH OF CHRIST	Phone:	6108262696
457 DELAWARE AVE Palmerton, PA 18071 Denomination: Churches of Christ	Distance from Subject:	1.12 miles
PENN NORTHEAST CONFERENCE	Phone:	6108263113
431 DELAWARE AVE Palmerton, PA 18071 Denomination: Churches of Christ	Distance from Subject:	1.18 miles
ST JOHN'S EPISCOPAL CHURCH	Phone:	610826261
365 LAFAYETTE AVE Palmerton, PA 18071 Denomination: Episcopal Churches	Distance from Subject:	1.34 miles
EVAN TRINITY CONG PARSONAGE	Phone:	610826220°
705 3RD ST Palmerton, PA 18071 Denomination: Covenant & Evangelical Churches	Distance from Subject:	1.40 miles
SACRED HEART ANNEX	Phone:	6108262849
252 Lafayette Ave Palmerton, PA 18071	Distance from Subject:	1.49 miles
Denomination: Catholic Churches		
SACRED HEART CHURCH	Phone:	610826233
243 LAFAYETTE AVE Palmerton, PA 18071	Distance from Subject:	1.51 miles
Denomination: Catholic Churches		
ST VLADIMIR'S CHURCH HALL	Phone:	610826563
106 DELAWARE AVE Palmerton, PA 18071	Distance from Subject:	1.76 mile
Denomination: Catholic Churches		
ST VLADIMIR GREEK CATH CHRCH	Phone:	610826235
ST VLADIMIR GREEK CATH CHRCH 101 LEHIGH AVE Palmerton, PA 18071	Phone: Distance from Subject:	
101 LEHIGH AVE Palmerton, PA 18071		6108262355 1.77 mile 610767310

Houses of Worship



Houses of Worship

Denomination.	Charcines, Denomination Officiown

Denomination: Ondrones, Denomination Criticiown		
FAITH REFORMED CHURCH OF CHRST	Phone:	610767350
4394 W MOUNTAIN VIEWMARnutport, PA 18088	Distance from Subject:	2.76 mile:
Denomination: Churches of Christ		
SALEM UNITED METHODIST CHURCH	Phone:	6107678003
BLUE MOUNTAIN DR Danielsville, PA 18038	Distance from Subject:	2.79 mile:
Denomination: Methodist Churches		
E C TRINITY CHURCH	Phone:	610767116
4647 LEHIGH DR Walnutport, PA 18088	Distance from Subject:	2.97 mile
Denomination: Covenant & Evangelical Churches		
JEHOVAHS WITNESSES KNGDM HALL	Phone:	610767340
8110 PA ROUTE 873 Slatington, PA 18080	Distance from Subject:	3.50 mile
Denomination: Jehovahs Witnesses		
CHRIST UCC WALNUTPORT	Phone:	610767160
309 MAIN ST Walnutport, PA 18088	Distance from Subject:	3.96 mile
Denomination: Churches of Christ		
CALVARY BIBLE FELLOWSHIP CHRCH	Phone:	610767744
233 MAIN ST Walnutport, PA 18088	Distance from Subject:	4.01 mile
Denomination: Churches, Denomination Unknown		
SLATINGTON FIRST BAPT CHURCH	Phone:	610767627
509 Main St Slatington, PA 18080	Distance from Subject:	4.37 mile
Denomination: Baptist Churches		
ST JOHNS UNITED CHURCH CHRST	Phone:	610767555
15 S 2ND ST Slatington, PA 18080	Distance from Subject:	4.40 mile
Denomination: Churches of Christ		

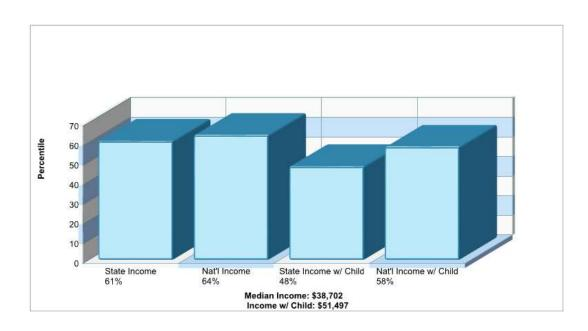


County Facts

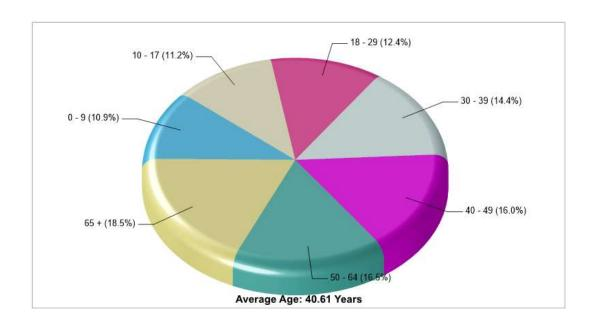
Lower Towamensing



Location: Lower Towamensing, PA County Income

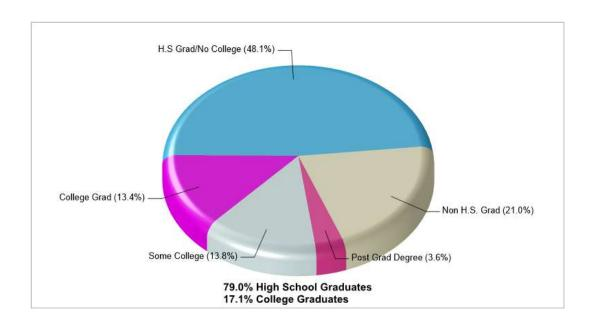


Location: Lower Towamensing, PA County Age Breakdown

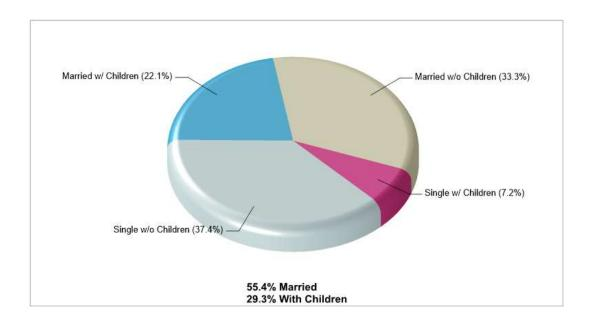




Location: Lower Towamensing, PA County Adult Education Level



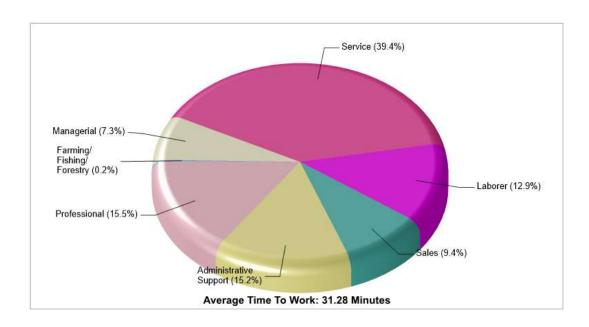
Location: Lower Towamensing, PA County Household Characteristics



County Facts



Location: Lower Towamensing, PA County Employment



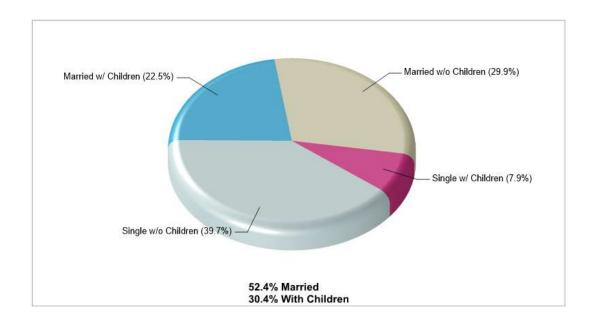


State Facts

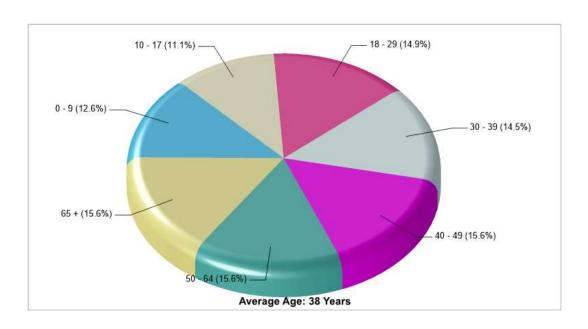
Lower Towamensing



Location: Lower Towamensing, PA State Household Characteristics

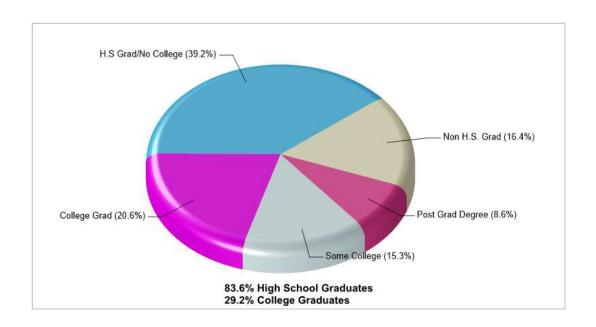


Location: Lower Towamensing, PA State Age Breakdown





Location: Lower Towamensing, PA State Adult Education Level



Location: Lower Towamensing, PA State Employment

