

REIMAX

Prepared by RE/MAX real estate



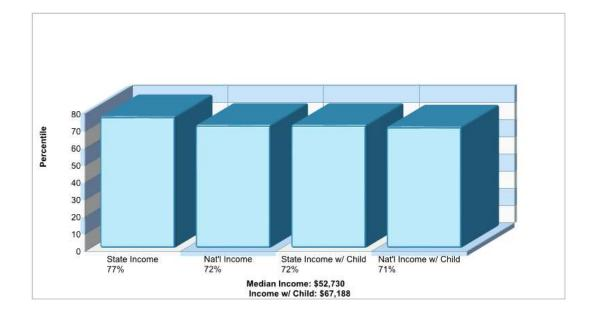
# **Neighborhood Facts**

## Chapman

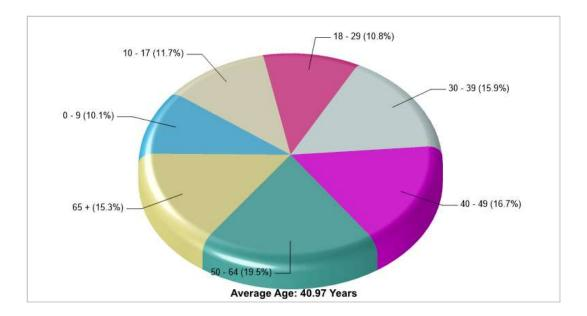
Prepared by RE/MAX real estate



Location: Chapman, PA Neighborhood Income

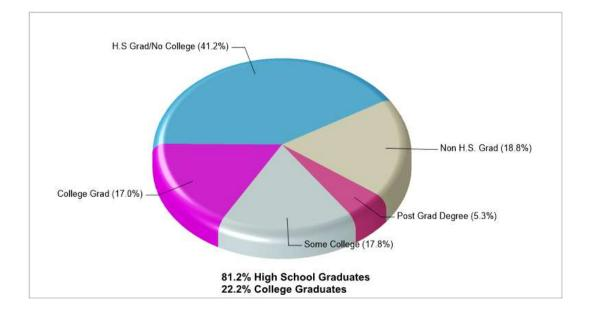


Location: Chapman, PA Neighborhood Age Breakdown



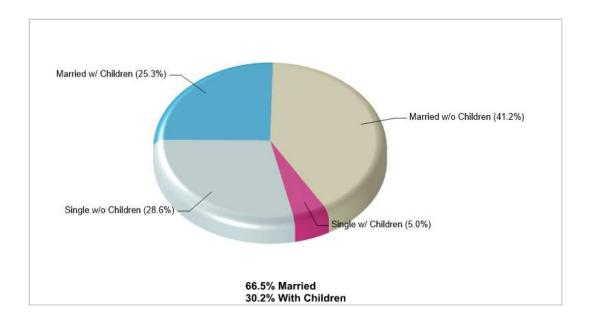
Prepared by RE/MAX real estate





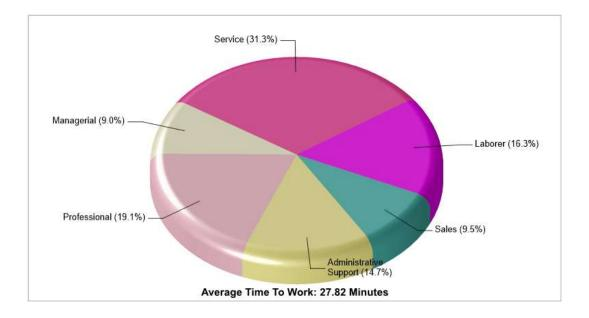
Location: Chapman, PA Neighborhood Adult Education Level

Location: Chapman, PA Neighborhood Household Characteristics





#### Location: Chapman, PA Neighborhood Employment





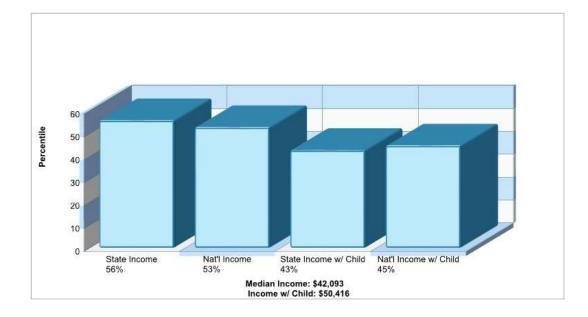
# **Area Facts**

## Chapman

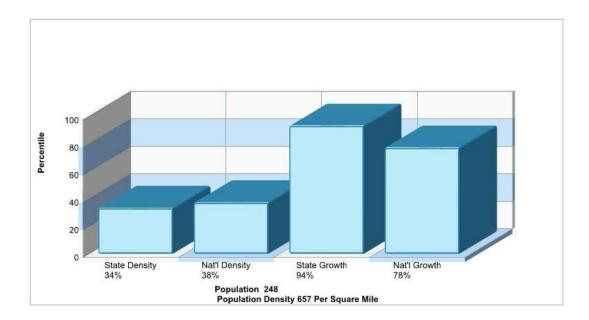
Prepared by RE/MAX real estate



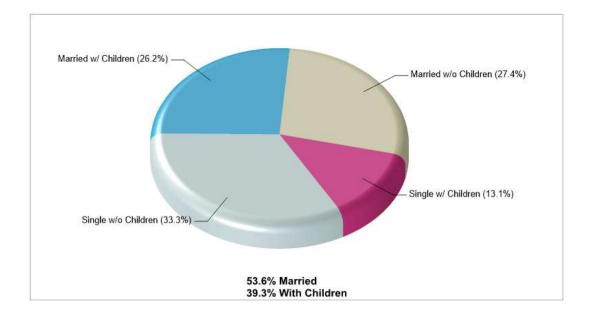
Location: Chapman, PA City/Area Income



Location: Chapman, PA City/Area Population

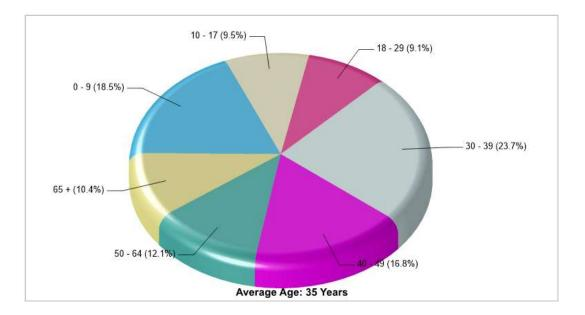




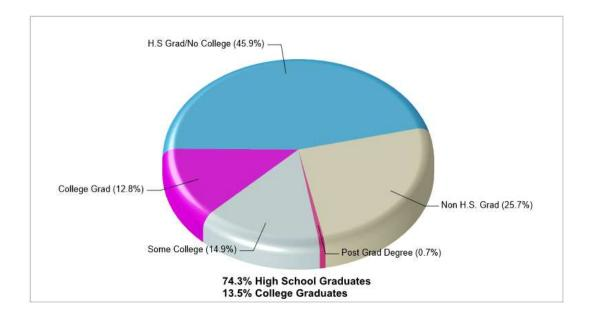


Location: Chapman, PA City/Area Household Characteristics

Location: Chapman, PA City/Area Age Breakdown

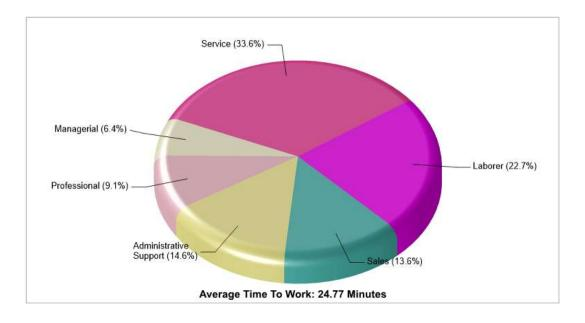






Location: Chapman, PA City/Area Adult Education Level

#### Location: Chapman, PA City/Area Employment

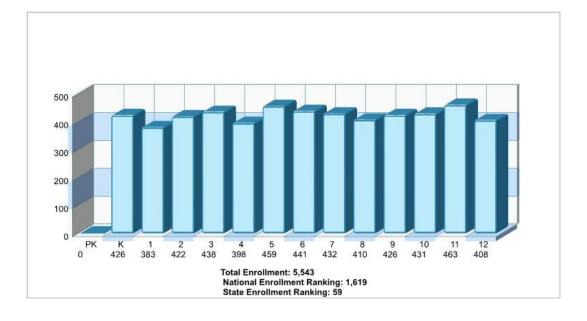




## Chapman

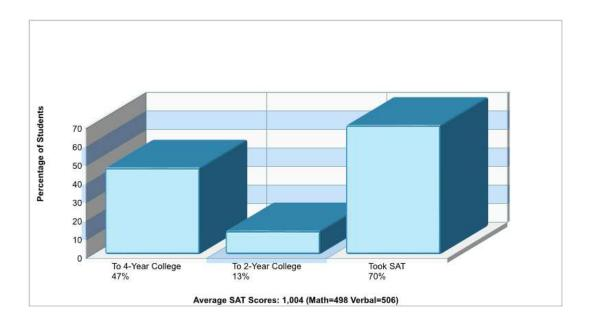
Prepared by RE/MAX real estate



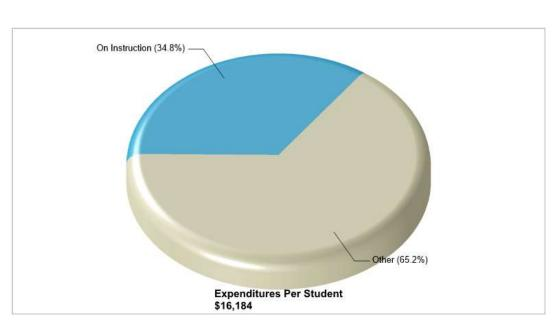


Location: Chapman, PA Student Enrollment By Grade

Location: Chapman, PA High School Statistics

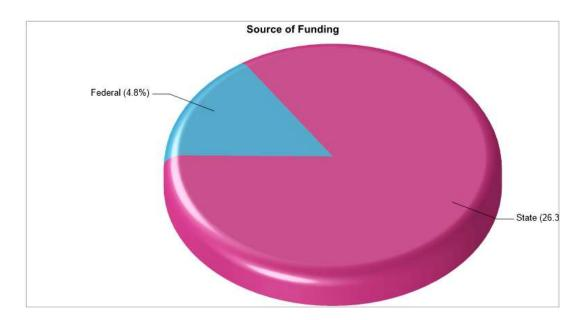






Location: Chapman, PA School Expenditures

#### Location: Chapman, PA School Funding





#### **Public Schools for District**

2835 MOUNTAIN VIEW D	DR, BATH, PA 18014			Phone: Grades:	(610)837-1859 KG - 06
Distance from Subiect: Student/Teacher Ratio: Mascot:	14.2 to 1 Children	Students/Teachers:64School Colors :Re			
Average SAT: Students Taking SAT: Average ACT: Students Taking ACT:	N/A N/A N/A N/A	Graduates To 2-Year College Graduates To 4-Year College National Merit Finalists:			
Enrollment By Grade:	K-92 1-78 2-91 3-108 4-67 5-106 6-98				
GEORGE WOLF EL SCH 300 ALLEN ST, BATH, P/				Phone: Grades:	(610)837-1833 KG - 06
Distance from Subiect: Student/Teacher Ratio: Mascot: Average SAT: Students Taking SAT: Average ACT: Students Taking ACT: Enrollment By Grade:		Students/Teachers: 64			
NORTHAMPTON AREA 1619 LAUBACH AVE, NC	<b>HS</b> PRTHAMPTON, PA 18067			Phone: Grades:	(610)262-7812 09 - 12
Distance from Subiect: Student/Teacher Ratio: Mascot: Average SAT: Students Taking SAT: Average ACT: Students Taking ACT: Enrollment By Grade:		Students/Teachers: 17			
NORTHAMPTON MS 1617 LAUBACH AVE, NC	RTHAMPTON, PA 18067			Phone: Grades:	(610)262-7817 07 - 08
Distance from Subiect: Student/Teacher Ratio: Mascot: Average SAT: Students Taking SAT: Average ACT: Students Taking ACT: Enrollment By Grade:		Students/Teachers: 84			
NORTHAMPTON BORO 1677 LINCOLN AVE, NO				Phone: Grades:	(610)262-6430 KG - 06
Distance from Subiect: Student/Teacher Ratio:	6.6 Miles 15.7 to 1 Konkrete Kids	Students/Teachers: 10	egular 55/67 ange		



#### **Public Schools for District**

Students Taking SAT:	N/A	Graduates To 4-Year College:	N/A
Average ACT:	N/A	National Merit Finalists:	N/A
Students Taking ACT:	N/A		
Enrollment By Grade:	K-154 1-142 2-151 3-152 4-163 5-149 6	-144	

#### LEHIGH TWP EL SCH

800 BLUE MOUNTAIN DR, WALNUTPORT, PA 18088

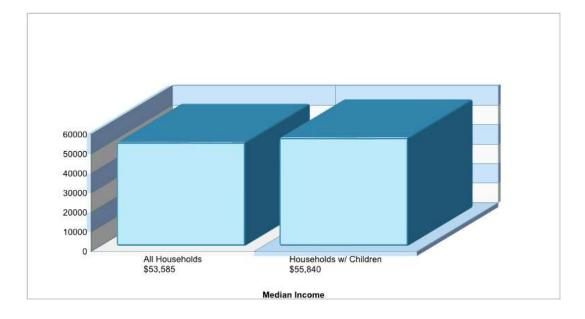
Phone: (610)767-1192 Grades: KG - 06

Distance from Subject:	6.7 Miles
Student/Teacher Ratio:	14.9 to 1
Mascot:	N/A
Average SAT:	N/A
Students Taking SAT:	N/A
Average ACT:	N/A
Students Taking ACT:	N/A
Enrollment By Grade:	K-84 1-77 2-94 3-77 4-94 5-102 6-99

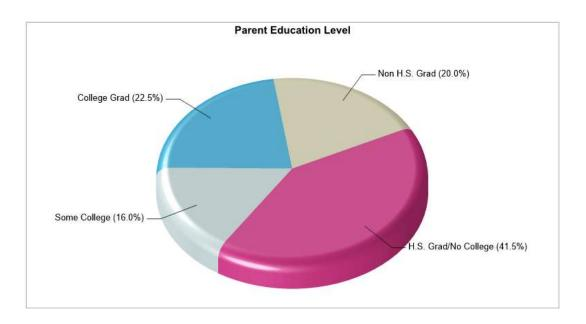
School Type:RegularStudents/Teachers:627/42School Colors :Kelly GreenGraduates To 2-Year College:N/AGraduates To 4-Year College:N/ANational Merit Finalists:N/A



Location: Chapman, PA Household Income



#### Location: Chapman, PA Parent Education Level



Prepared by RE/MAX real estate

-

-

RE///IFX



#### **Private Schools**

SACRED HEART OF JESU	US PARISH SCHOOL			Phone:	(610) 837-6391
115 WASHINGTON ST, BA	ATH, PA 18014			Grades:	PK - 8
Distance from Subject: 2.	2 Miles	School Type:	Regular		
Affiliation: Ro	man Catholic	Gender:	Coed		
Students: 105	-	Student/Teacher R	atio: 9.1 to	1	
Student/ Homeroom Ratio	p: N/A	Mascot: Cougars			
School Colors: Nav	vy				
Enrollment By Grade: PK	-9 K-6 1-11 2-11 3-9 4-13 5-15 6-11 7-16 8-13				
CONCORDIA LUTHERAN	CHURCH & SCHOOL			Phone:	(610) 691-7625
3285 PHEASANT DR, NOF	RTHAMPTON, PA 18067			Grades:	PK - 8
Distance from Subject: 3.	2 Miles	School Type:	Regular		
Affiliation: Lu	itheran Church - Missouri Synod	Gender:	Coed		
Students: 61		Student/Teacher R	atio: 6.4 to	1	
Student/ Homeroom Ratio	o: N/A	Mascot: N/A			
School Colors: N/A	Α				
Inrollment By Grade: PK	-10 K-5 1-8 2-6 3-5 4-8 5-6 6-7 7-5 8-8				
	ARY SCHOOL			Phone:	(610) 759-5642
17 N CONVENT AVE, NAZ				Grades:	PK - 8
Distance from Subject: 4.		School Type:	Regular	Jiaues.	111 - 0
	man Catholic	Gender:	Coed		
Students: 278		Student/Teacher R		. 1	
Student/ Homeroom Ratio	-	Mascot: N/A	allo. 14.9 lt		
	J. IN/A	WIDSCOL. IN/A			
School Colors: Nav	vy -31 K-18 1-28 2-38 3-39 4-36 5-37 6-36 7-12 8-3	34			
School Colors: Na Enrollment By Grade: PK	-31 K-18 1-28 2-38 3-39 4-36 5-37 6-36 7-12 8-3	34			
School Colors: Na Enrollment By Grade: PK LEHIGH LEARNING ACAL	э́1 К-18 1-28 2-38 3-39 4-36 5-37 6-36 7-12 8-3 DEMY	34		Phone:	N/A
School Colors: Nat Enrollment By Grade: PK EHIGH LEARNING ACAE 13 S MAIN ST, NAZARET	-31 K-18 1-28 2-38 3-39 4-36 5-37 6-36 7-12 8-3 DEMY <sup>T</sup> H, PA 18064			Phone: Grades:	N/A 10 - 12
School Colors: Na Enrollment By Grade: PK LEHIGH LEARNING ACAE 13 S MAIN ST, NAZARET Distance from Subject: 5.	-31 K-18 1-28 2-38 3-39 4-36 5-37 6-36 7-12 8-3 DEMY TH, PA 18064 1 Miles	School Type:	Regular		
Echool Colors: Na Enrollment By Grade: PK EHIGH LEARNING ACAE 13 S MAIN ST, NAZARET Distance from Subject: 5. Affiliation: Uni	-31 K-18 1-28 2-38 3-39 4-36 5-37 6-36 7-12 8-3 DEMY <sup>T</sup> H, PA 18064	School Type: Gender:	Coed	Grades:	
Chool Colors: National Colors: National Colors: National Colors: National Colors: National Colorador Nationa	-31 K-18 1-28 2-38 3-39 4-36 5-37 6-36 7-12 8-3 DEMY TH, PA 18064 .1 Miles known	School Type: Gender: Student/Teacher R	Coed	Grades:	
School Colors:       Nation         Enrollment By Grade:       PK         LEHIGH LEARNING ACAL       13 S MAIN ST, NAZARET         Distance from Subject:       5.         Affiliation:       Unit         Students:       34         Student/ Homeroom Ratio	-31 K-18 1-28 2-38 3-39 4-36 5-37 6-36 7-12 8-3 DEMY TH, PA 18064 .1 Miles known p: N/A	School Type: Gender:	Coed	Grades:	
School Colors:       Navier         Inrollment By Grade:       PK         EHIGH LEARNING ACAE       13 S MAIN ST, NAZARET         Distance from Subject:       5.         Students:       34         Student/ Homeroom Ratio	-31 K-18 1-28 2-38 3-39 4-36 5-37 6-36 7-12 8-3 DEMY TH, PA 18064 .1 Miles known p: N/A	School Type: Gender: Student/Teacher R	Coed	Grades:	
School Colors:       Nation         Enrollment By Grade:       PK         EHIGH LEARNING ACAL       13 S MAIN ST, NAZARET         Distance from Subject:       5.         Students:       34         Student/ Homeroom Ratio       School Colors:	-31 K-18 1-28 2-38 3-39 4-36 5-37 6-36 7-12 8-3 <b>DEMY</b> <sup>T</sup> H, PA 18064 .1 Miles known <b>D:</b> N/A A	School Type: Gender: Student/Teacher R	Coed	Grades:	
School Colors:       Nation         Enrollment By Grade:       PK         EHIGH LEARNING ACAL       13 S MAIN ST, NAZARET         Distance from Subject:       5.         Affiliation:       Unit         Students:       34         Student/ Homeroom Ratio       School Colors:       N/A         Enrollment By Grade:       10-	-31 K-18 1-28 2-38 3-39 4-36 5-37 6-36 7-12 8-3 <b>DEMY</b> <sup>TH</sup> , PA 18064 1 Miles known <b>b:</b> N/A A -5 11-18 12-11	School Type: Gender: Student/Teacher R	Coed	Grades:	
School Colors:       Nation         Enrollment By Grade:       PK         EHIGH LEARNING ACAE       13 S MAIN ST, NAZARET         Distance from Subject:       5.         Obstance from Subject:       5.         Affiliation:       Unit         Students:       34         Student/ Homeroom Ratic       School Colors:         School Colors:       N/A         Enrollment By Grade:       10-         CAMBRIDGE DAY SCHOOL       School Colors	-31 K-18 1-28 2-38 3-39 4-36 5-37 6-36 7-12 8-3 <b>DEMY</b> TH, PA 18064 1 Miles known <b>D:</b> N/A A -5 11-18 12-11 <b>DL</b>	School Type: Gender: Student/Teacher R	Coed	Grades:	10 - 12
School Colors:       Nation         Enrollment By Grade:       PK         LEHIGH LEARNING ACAE       113 S MAIN ST, NAZARET         Distance from Subject:       5.         Affiliation:       Unil         Students:       34         Students:       34         School Colors:       N/A         Enrollment By Grade:       10-         CAMBRIDGE DAY SCHOOL       10-         Stage TOWNSHIP LINE RD       10-	-31 K-18 1-28 2-38 3-39 4-36 5-37 6-36 7-12 8-3 <b>DEMY</b> TH, PA 18064 1 Miles known <b>D:</b> N/A A -5 11-18 12-11 <b>DL</b> D, BETHLEHEM, PA 18020	School Type: Gender: Student/Teacher R	Coed	Grades:	10 - 12 N/A
School Colors:       Nation         Enrollment By Grade:       PK         EHIGH LEARNING ACAE       13 S MAIN ST, NAZARET         Distance from Subject:       5.         Students:       34         Students:       34         Students:       10-         School Colors:       N/A         Enrollment By Grade:       10-         CAMBRIDGE DAY SCHOOL       10-         Stance from Subject:       5.         Stance from Subject:       5.	-31 K-18 1-28 2-38 3-39 4-36 5-37 6-36 7-12 8-3 <b>DEMY</b> TH, PA 18064 1 Miles known <b>D:</b> N/A A -5 11-18 12-11 <b>DL</b> D, BETHLEHEM, PA 18020	School Type: Gender: Student/Teacher R Mascot: N/A	Coed atio: 2.2 to	Grades:	10 - 12 N/A
School Colors:       Nation         Enrollment By Grade:       PK         EHIGH LEARNING ACAE       13 S MAIN ST, NAZARET         Distance from Subject:       5.         Students:       34         Student/ Homeroom Ratic       34         School Colors:       N/A         Enrollment By Grade:       10-         CAMBRIDGE DAY SCHOOL       10-         Stance from Subject:       5.         Stance from Subject:       5	-31 K-18 1-28 2-38 3-39 4-36 5-37 6-36 7-12 8-3 <b>DEMY</b> TH, PA 18064 1 Miles known <b>D:</b> N/A A -5 11-18 12-11 <b>DL</b> D, BETHLEHEM, PA 18020 .8 Miles	School Type: Gender: Student/Teacher R Mascot: N/A School Type:	Coed atio: 2.2 to Regular Coed	Grades: 1 Phone: Grades:	10 - 12 N/A
School Colors:       Nation         Enrollment By Grade:       PK         EHIGH LEARNING ACAE       13 S MAIN ST, NAZARET         Distance from Subject:       5.         Affiliation:       Unit         Distance from Subject:       34         Student/ Homeroom Ratic       34         School Colors:       N/A         Enrollment By Grade:       10-         CAMBRIDGE DAY SCHOOL       10986 TOWNSHIP LINE RD         Distance from Subject:       5.         Affiliation:       Unit         Students:       8	-31 K-18 1-28 2-38 3-39 4-36 5-37 6-36 7-12 8-3 <b>DEMY</b> TH, PA 18064 .1 Miles known <b>b:</b> N/A A -5 11-18 12-11 <b>DL</b> D, BETHLEHEM, PA 18020 .8 Miles known	School Type: Gender: Student/Teacher R Mascot: N/A School Type: Gender:	Coed atio: 2.2 to Regular Coed	Grades: 1 Phone: Grades:	10 - 12 N/A
School Colors:       Nation         Enrollment By Grade:       PK         EHIGH LEARNING ACAE       13 S MAIN ST, NAZARET         Distance from Subject:       5.         Optimization:       Unit         Distance from Subject:       3.4         Student/ Homeroom Ration       34         School Colors:       N/A         Enrollment By Grade:       10-         CAMBRIDGE DAY SCHOOL       1086 TOWNSHIP LINE RD         Distance from Subject:       5.         Affiliation:       Unit         Students:       8         Student/ Homeroom Ration       34	-31 K-18 1-28 2-38 3-39 4-36 5-37 6-36 7-12 8-3 <b>DEMY</b> TH, PA 18064 1 Miles known <b>b:</b> N/A A -5 11-18 12-11 <b>DL</b> D, BETHLEHEM, PA 18020 .8 Miles known <b>b:</b> N/A	School Type: Gender: Student/Teacher R Mascot: N/A School Type: Gender: Student/Teacher R	Coed atio: 2.2 to Regular Coed	Grades: 1 Phone: Grades:	10 - 12 N/A
inrollment By Grade:       Nation         EHIGH LEARNING ACAL       13 S MAIN ST, NAZARET         Distance from Subject:       5.         iffiliation:       Unition         Distance from Subject:       3.4         itudents:       3.4         itudent/ Homeroom Ration       N/A         inrollment By Grade:       10-         CAMBRIDGE DAY SCHOOD       986 TOWNSHIP LINE RD         Distance from Subject:       5.         iffiliation:       Unition         itudents:       8	-31 K-18 1-28 2-38 3-39 4-36 5-37 6-36 7-12 8-3 <b>DEMY</b> <sup>TH</sup> , PA 18064 .1 Miles known <b>D:</b> N/A A -5 11-18 12-11 <b>DL</b> D, BETHLEHEM, PA 18020 .8 Miles known <b>D:</b> N/A A	School Type: Gender: Student/Teacher R Mascot: N/A School Type: Gender: Student/Teacher R	Coed atio: 2.2 to Regular Coed	Grades: 1 Phone: Grades:	10 - 12 N/A
School Colors:       Nat         Enrollment By Grade:       PK         Enrollment By Grade:       PK         LEHIGH LEARNING ACAE       113 S MAIN ST, NAZARET         Distance from Subject:       5.         Affiliation:       Unil         Students:       34         Student/ Homeroom Ratio       School Colors:       N/A         Enrollment By Grade:       10-         CAMBRIDGE DAY SCHOO       3986 TOWNSHIP LINE RD         Distance from Subject:       5.         Affiliation:       Unil         Students:       8         Students:       8         Student/ Homeroom Ratio       School Colors:         Students:       8         Students:       8         Student/ Homeroom Ratio       School Colors:         School Colors:       N/A         Enrollment By Grade:       K-8	-31 K-18 1-28 2-38 3-39 4-36 5-37 6-36 7-12 8-3 <b>DEMY</b> <sup>TH</sup> , PA 18064 .1 Miles known <b>D:</b> N/A A -5 11-18 12-11 <b>DL</b> D, BETHLEHEM, PA 18020 .8 Miles known <b>D:</b> N/A A	School Type: Gender: Student/Teacher R Mascot: N/A School Type: Gender: Student/Teacher R	Coed atio: 2.2 to Regular Coed	Grades: 1 Phone: Grades:	10 - 12 N/A
School Colors:       Nat         Enrollment By Grade:       PK         LEHIGH LEARNING ACAL       PK         113 S MAIN ST, NAZARET       Distance from Subject:         Distance from Subject:       5.         Affiliation:       Unil         Students:       34         Student/ Homeroom Ratic       School Colors:       N/A         Enrollment By Grade:       10-         CAMBRIDGE DAY SCHOO       Soft TOWNSHIP LINE RD         Distance from Subject:       5.         Affiliation:       Unil         Students:       8         Students:       8         Students:       8         Student/ Homeroom Ratic       School Colors:         Student/ Homeroom Ratic       School Colors:         School Colors:       N/A         Enrollment By Grade:       K-8         CREATIVE KIDS CLUB       Stude	-31 K-18 1-28 2-38 3-39 4-36 5-37 6-36 7-12 8-3 <b>DEMY</b> TH, PA 18064 1 Miles known <b>D:</b> N/A A -5 11-18 12-11 <b>DL</b> D, BETHLEHEM, PA 18020 8 Miles known <b>D:</b> N/A A 3	School Type: Gender: Student/Teacher R Mascot: N/A School Type: Gender: Student/Teacher R	Coed atio: 2.2 to Regular Coed	Grades: Phone: Grades: Phone:	10 - 12 N/A KG - KG N/A
School Colors: Nav Enrollment By Grade: PK LEHIGH LEARNING ACAE 113 S MAIN ST, NAZARET Distance from Subiect: 5. Affiliation: Uni Students: 34 Student/ Homeroom Ratic School Colors: N/A Enrollment By Grade: 10- CAMBRIDGE DAY SCHOO 3986 TOWNSHIP LINE RD Distance from Subiect: 5. Affiliation: Uni Students: 8 Student/ Homeroom Ratic School Colors: N/A Enrollment By Grade: K-8 CREATIVE KIDS CLUB 20 S COMMERCE WAY ST	-31 K-18 1-28 2-38 3-39 4-36 5-37 6-36 7-12 8-3 DEMY TH, PA 18064 .1 Miles known D: N/A A -5 11-18 12-11 DL D, BETHLEHEM, PA 18020 .8 Miles known D: N/A A 3 TE 480, BETHLEHEM, PA 18017	School Type: Gender: Student/Teacher R Mascot: N/A School Type: Gender: Student/Teacher R Mascot: N/A	Coed atio: 2.2 to Regular Coed atio: 8.0 to	Grades: 1 Phone: Grades:	10 - 12 N/A KG - KG
School Colors:       National Stress School Colors:       National Stress School Colors:       National Stress School Colors:       National Stress School Colors:       National School Colors:       Nationa	-31 K-18 1-28 2-38 3-39 4-36 5-37 6-36 7-12 8-3 DEMY TH, PA 18064 .1 Miles known D: N/A A -5 11-18 12-11 DL D, BETHLEHEM, PA 18020 .8 Miles known D: N/A A 3 TE 480, BETHLEHEM, PA 18017	School Type: Gender: Student/Teacher R Mascot: N/A School Type: Gender: Student/Teacher R	Coed atio: 2.2 to Regular Coed	Grades: Phone: Grades: Phone:	10 - 12 N/A KG - KG N/A



#### **Private Schools**

Students: Student/ Homeroom I School Colors: Enrollment By Grade	N/A	Student/Teacher Ra Mascot: N/A	atio: 8.0 to 7	1	
	IAN SCHOOL BLUE MOUNTIAN			Phone:	N/A
	DR, CHERRYVILLE, PA 18035			Grades:	KG - 6
Distance from Subject		School Type:	Regular	Graues.	10-0
Affiliation:	Christian	Gender:	Coed		
Students:	31	Student/Teacher Ra		1	
Student/ Homeroom I	-	Mascot: N/A		•	
School Colors:	N/A				
Enrollment By Grade	: K-5 1-8 2-1 4-7 5-5 6-5				
GOOD SHEPHERD C	ATHOLIC SCHOOL			Phone:	(610) 262-9171
1300 NEWPORT AVE	NORTHAMPTON, PA 18067			Grades:	PK - 8
Distance from Subied	-	School Type:	Regular		
Affiliation:	Roman Catholic	Gender:	Coed		
Students:	280	Student/Teacher Ra	atio: 16.7 to	1	
Student/ Homeroom I	Ratio: N/A	Mascot: N/A			
School Colors:	Royal				
Enrollment By Grade	PK-34 K-23 1-36 2-35 3-37 4-32 5-29 6-41 7-29 8-	18			
-					
CHESTERBROOK AC				Phone:	(610) 974-9100
				Phone: Grades:	(610) 974-9100 PK - 4
1550 VALLEY CENTE	ADEMY R PKWY # 200, BETHLEHEM, PA 18017	School Type:	Regular		
1550 VALLEY CENTE Distance from Subied	ADEMY R PKWY # 200, BETHLEHEM, PA 18017		Regular Coed		
1550 VALLEY CENTE Distance from Subiec Affiliation:	<b>ADEMY</b> R PKWY # 200, BETHLEHEM, PA 18017 et: 7.1 Miles	School Type:	Coed	Grades:	, ,
Distance from Subiec Affiliation: Students: Student/ Homeroom I	CADEMY R PKWY # 200, BETHLEHEM, PA 18017 et: 7.1 Miles Unknown 16 Ratio: N/A	School Type: Gender:	Coed	Grades:	, ,
1550 VALLEY CENTE Distance from Subied Affiliation: Students: Student/ Homeroom I School Colors:	CADEMY R PKWY # 200, BETHLEHEM, PA 18017 Hit: 7.1 Miles Unknown 16 Ratio: N/A N/A	School Type: Gender: Student/Teacher Ra	Coed	Grades:	, ,
1550 VALLEY CENTE Distance from Subied Affiliation: Students: Student/ Homeroom I School Colors:	CADEMY R PKWY # 200, BETHLEHEM, PA 18017 Hit: 7.1 Miles Unknown 16 Ratio: N/A N/A	School Type: Gender: Student/Teacher Ra	Coed	Grades:	, ,
1550 VALLEY CENTE Distance from Subied Affiliation: Students: Student/ Homeroom I School Colors: Enrollment By Grade CENTENNIAL SCHOO	CADEMY R PKWY # 200, BETHLEHEM, PA 18017 Hit: 7.1 Miles Unknown 16 Ratio: N/A N/A : PK-48 K-4	School Type: Gender: Student/Teacher Ra	Coed	Grades: 1 Phone:	PK - 4
1550 VALLEY CENTE Distance from Subied Affiliation: Students: Student/ Homeroom I School Colors: Enrollment By Grade CENTENNIAL SCHOC 2196 AVENUE C, BET	CADEMY R PKWY # 200, BETHLEHEM, PA 18017 tt: 7.1 Miles Unknown 16 Ratio: N/A N/A : PK-48 K-4 DL LEHIGH UNIV HLEHEM, PA 18017	School Type: Gender: Student/Teacher Ra Mascot: N/A	Coed atio: 16.0 to	Grades:	PK - 4
1550 VALLEY CENTE Distance from Subied Affiliation: Students: Student/ Homeroom I School Colors: Enrollment By Grade CENTENNIAL SCHOO 2196 AVENUE C, BET Distance from Subied	ADEMY R PKWY # 200, BETHLEHEM, PA 18017 tt: 7.1 Miles Unknown 16 Ratio: N/A N/A : PK-48 K-4 DL LEHIGH UNIV HLEHEM, PA 18017 tt: 7.1 Miles	School Type: Gender: Student/Teacher Ra Mascot: N/A	Coed atio: 16.0 to Regular	Grades: 1 Phone:	PK - 4
1550 VALLEY CENTE Distance from Subied Affiliation: Students: Student/ Homeroom I School Colors: Enrollment By Grade CENTENNIAL SCHOO 2196 AVENUE C, BET Distance from Subied Affiliation:	ADEMY R PKWY # 200, BETHLEHEM, PA 18017 tt: 7.1 Miles Unknown 16 Ratio: N/A N/A : PK-48 K-4 DL LEHIGH UNIV HLEHEM, PA 18017 tt: 7.1 Miles Unknown	School Type: Gender: Student/Teacher Ra Mascot: N/A School Type: Gender:	Coed atio: 16.0 to Regular Coed	Grades: 1 Phone: Grades:	PK - 4
1550 VALLEY CENTE Distance from Subied Affiliation: Students: Student/ Homeroom I School Colors: Enrollment By Grade CENTENNIAL SCHOO 2196 AVENUE C, BET Distance from Subied Affiliation: Students:	ADEMY R PKWY # 200, BETHLEHEM, PA 18017 tt: 7.1 Miles Unknown 16 Ratio: N/A N/A : PK-48 K-4 OL LEHIGH UNIV HLEHEM, PA 18017 tt: 7.1 Miles Unknown 69	School Type: Gender: Student/Teacher Ra Mascot: N/A School Type: Gender: Student/Teacher Ra	Coed atio: 16.0 to Regular Coed	Grades: 1 Phone: Grades:	PK - 4
1550 VALLEY CENTE Distance from Subied Affiliation: Students: Student/ Homeroom I School Colors: Enrollment By Grade CENTENNIAL SCHOO 2196 AVENUE C, BET Distance from Subied Affiliation: Students: Student/ Homeroom I	ADEMY R PKWY # 200, BETHLEHEM, PA 18017 tt: 7.1 Miles Unknown 16 Ratio: N/A N/A : PK-48 K-4 OL LEHIGH UNIV HLEHEM, PA 18017 tt: 7.1 Miles Unknown 69 Ratio: N/A	School Type: Gender: Student/Teacher Ra Mascot: N/A School Type: Gender:	Coed atio: 16.0 to Regular Coed	Grades: 1 Phone: Grades:	PK - 4
1550 VALLEY CENTE Distance from Subied Affiliation: Students: Student/ Homeroom I School Colors: Enrollment By Grade CENTENNIAL SCHOO 2196 AVENUE C, BET Distance from Subied Affiliation: Students: Student/ Homeroom I School Colors:	ADEMY R PKWY # 200, BETHLEHEM, PA 18017 tt: 7.1 Miles Unknown 16 Ratio: N/A N/A : PK-48 K-4 OL LEHIGH UNIV HLEHEM, PA 18017 tt: 7.1 Miles Unknown 69 Ratio: N/A	School Type: Gender: Student/Teacher Ra Mascot: N/A School Type: Gender: Student/Teacher Ra Mascot: N/A	Coed atio: 16.0 to Regular Coed	Grades: 1 Phone: Grades:	PK - 4
1550 VALLEY CENTE Distance from Subied Affiliation: Students: Student/ Homeroom I School Colors: Enrollment By Grade CENTENNIAL SCHOO 2196 AVENUE C, BET Distance from Subied Affiliation: Students: Students: Student Homeroom I School Colors: Enrollment By Grade	CADEMY         R PKWY # 200, BETHLEHEM, PA 18017         tt: 7.1 Miles         Unknown         16         Ratio: N/A         N/A         : PK-48 K-4         OL LEHIGH UNIV         HLEHEM, PA 18017         tt: 7.1 Miles         Unknown         69         Ratio: N/A         N/A         : 1-3 2-1 3-4 4-3 5-7 6-7 7-6 8-12 9-8 10-3 11-6 12-9	School Type: Gender: Student/Teacher Ra Mascot: N/A School Type: Gender: Student/Teacher Ra Mascot: N/A	Coed atio: 16.0 to Regular Coed	Grades: 1 Phone: Grades:	PK - 4 N/A 1 - 12
1550 VALLEY CENTE Distance from Subied Affiliation: Students: Student/ Homeroom I School Colors: Enrollment By Grade CENTENNIAL SCHOO 2196 AVENUE C, BET Distance from Subied Affiliation: Students: Students: Student/ Homeroom I School Colors: Enrollment By Grade	CADEMY         R PKWY # 200, BETHLEHEM, PA 18017         tt: 7.1 Miles         Unknown         16         Ratio: N/A         N/A         : PK-48 K-4         DL LEHIGH UNIV         HLEHEM, PA 18017         tt: 7.1 Miles         Unknown         69         Ratio: N/A         N/A         : 1-3 2-1 3-4 4-3 5-7 6-7 7-6 8-12 9-8 10-3 11-6 12-5         Y UPPER SCHOOL	School Type: Gender: Student/Teacher Ra Mascot: N/A School Type: Gender: Student/Teacher Ra Mascot: N/A	Coed atio: 16.0 to Regular Coed	Grades: 1 Phone: Grades: 1 Phone:	PK - 4 N/A 1 - 12 N/A
1550 VALLEY CENTE Distance from Subied Affiliation: Students: Student/ Homeroom I School Colors: Enrollment By Grade CENTENNIAL SCHOO 2196 AVENUE C, BET Distance from Subied Affiliation: Students: Students: Student/ Homeroom I School Colors: Enrollment By Grade MORAVIAN ACADEM 4313 GREEN POND R	CADEMY         R PKWY # 200, BETHLEHEM, PA 18017         st: 7.1 Miles         Unknown         16         Ratio: N/A         N/A         PK-48 K-4         OL LEHIGH UNIV         HLEHEM, PA 18017         st: 7.1 Miles         Unknown         69         Ratio: N/A         N/A         : 1-3 2-1 3-4 4-3 5-7 6-7 7-6 8-12 9-8 10-3 11-6 12-5         Y UPPER SCHOOL         :D, BETHLEHEM, PA 18020	School Type: Gender: Student/Teacher Ra Mascot: N/A School Type: Gender: Student/Teacher Ra Mascot: N/A	Coed atio: 16.0 to Regular Coed atio: 3.6 to 7	Grades: 1 Phone: Grades:	PK - 4 N/A 1 - 12
1550 VALLEY CENTE Distance from Subied Affiliation: Students: Student/ Homeroom I School Colors: Enrollment By Grade CENTENNIAL SCHOO 2196 AVENUE C, BET Distance from Subied Affiliation: Students: Student/ Homeroom I School Colors: Enrollment By Grade MORAVIAN ACADEM 4313 GREEN POND R Distance from Subied	CADEMY         R PKWY # 200, BETHLEHEM, PA 18017         st: 7.1 Miles         Unknown         16         Ratio: N/A         N/A         PK-48 K-4         OL LEHIGH UNIV         HLEHEM, PA 18017         st: 7.1 Miles         Unknown         69         Ratio: N/A         N/A         : 1-3 2-1 3-4 4-3 5-7 6-7 7-6 8-12 9-8 10-3 11-6 12-5         Y UPPER SCHOOL         :D, BETHLEHEM, PA 18020         st: 7.4 Miles	School Type: Gender: Student/Teacher Ra Mascot: N/A School Type: Gender: Student/Teacher Ra Mascot: N/A	Coed atio: 16.0 to Regular Coed atio: 3.6 to 7	Grades: 1 Phone: Grades: 1 Phone:	PK - 4 N/A 1 - 12 N/A
1550 VALLEY CENTE Distance from Subied Affiliation: Students: Student/ Homeroom I School Colors: Enrollment By Grade CENTENNIAL SCHOO 2196 AVENUE C, BET Distance from Subied Affiliation: Student/ Homeroom I School Colors: Enrollment By Grade MORAVIAN ACADEM 4313 GREEN POND R Distance from Subied Affiliation:	CADEMY         R PKWY # 200, BETHLEHEM, PA 18017         t: 7.1 Miles         Unknown         16         Ratio: N/A         N/A         : PK-48 K-4         OL LEHIGH UNIV         HLEHEM, PA 18017         t: 7.1 Miles         Unknown         69         Ratio: N/A         N/A         : 1-3 2-1 3-4 4-3 5-7 6-7 7-6 8-12 9-8 10-3 11-6 12-5         Y UPPER SCHOOL         :D, BETHLEHEM, PA 18020         :t: 7.4 Miles         Brethren	School Type: Gender: Student/Teacher Ra Mascot: N/A School Type: Gender: Student/Teacher Ra Mascot: N/A School Type: Gender:	Coed atio: 16.0 to Regular Coed atio: 3.6 to 7	Grades: Phone: Grades: Phone: Grades:	PK - 4 N/A 1 - 12 N/A
1550 VALLEY CENTE Distance from Subied Affiliation: Students: Student/ Homeroom I School Colors: Enrollment By Grade CENTENNIAL SCHOO 2196 AVENUE C, BET Distance from Subied Affiliation: Students: Student/ Homeroom I School Colors: Enrollment By Grade MORAVIAN ACADEM 4313 GREEN POND R Distance from Subied	CADEMY R PKWY # 200, BETHLEHEM, PA 18017 tt: 7.1 Miles Unknown 16 Ratio: N/A N/A : PK-48 K-4 DL LEHIGH UNIV HLEHEM, PA 18017 tt: 7.1 Miles Unknown 69 Ratio: N/A N/A : 1-3 2-1 3-4 4-3 5-7 6-7 7-6 8-12 9-8 10-3 11-6 12-9 Y UPPER SCHOOL 2D, BETHLEHEM, PA 18020 tt: 7.4 Miles Brethren 286	School Type: Gender: Student/Teacher Ra Mascot: N/A School Type: Gender: Student/Teacher Ra Mascot: N/A School Type: Gender: Student/Teacher Ra	Coed atio: 16.0 to Regular Coed atio: 3.6 to 7	Grades: Phone: Grades: Phone: Grades:	PK - 4 N/A 1 - 12 N/A
1550 VALLEY CENTE Distance from Subied Affiliation: Students: Student/ Homeroom I School Colors: Enrollment By Grade CENTENNIAL SCHOO 2196 AVENUE C, BET Distance from Subied Affiliation: Student/ Homeroom I School Colors: Enrollment By Grade MORAVIAN ACADEM 4313 GREEN POND R Distance from Subied Affiliation: Students:	CADEMY R PKWY # 200, BETHLEHEM, PA 18017 tt: 7.1 Miles Unknown 16 Ratio: N/A N/A : PK-48 K-4 DL LEHIGH UNIV HLEHEM, PA 18017 tt: 7.1 Miles Unknown 69 Ratio: N/A N/A : 1-3 2-1 3-4 4-3 5-7 6-7 7-6 8-12 9-8 10-3 11-6 12-9 Y UPPER SCHOOL 2D, BETHLEHEM, PA 18020 tt: 7.4 Miles Brethren 286	School Type: Gender: Student/Teacher Ra Mascot: N/A School Type: Gender: Student/Teacher Ra Mascot: N/A School Type: Gender:	Coed atio: 16.0 to Regular Coed atio: 3.6 to 7	Grades: Phone: Grades: Phone: Grades:	PK - 4 N/A 1 - 12 N/A

Prepared by RE/MAX real estate

RF///PX



#### **Private Schools**

3221 SANTEE RD, BET	HLEHEM, PA 18020				Grades:	PK - 8
Distance from Subiect	: 7.6 Miles		School Type:	Regular		
Affiliation:	Roman Catholic		Gender:	Coed		
Students:	287		Student/Teacher	Ratio: 18.6 to	o 1	
Student/ Homeroom R	atio: N/A		Mascot: Cougar	S		
School Colors:	Royal					
Enrollment By Grade:	PK-23 K-35 1-28 2-34	-30 4-35 5-33 6-31 7-31 8-30	0			
BETHLEHEM CHRISTI	AN SCHOOL				Phone:	610-868-6020
3100 HECKTOWN RD,	BETHLEHEM, PA 180	)			Grades:	KG - 4
Distance from Subject	: 7.8 Miles		School Type:	Regular		
Affiliation:	Christian		Gender:	Coed		
Students:	126		Student/Teacher	Ratio: 12.9 to	o 1	
Student/ Homeroom R	atio: N/A		Mascot: Panther	s		
School Colors:	Royal					
Enrollment By Grade:	K-21 1-25 2-19 3-16 4	2				
	STIAN HIGH SCHOO				Phone:	(610) 821-9443
330 HOWERTOWN RD		032			Grades:	9 - 12
Distance from Subject			School Type:	Regular		
Affiliation:	Christian		Gender:	Coed		
Students:	131		Student/Teacher	Ratio: 10.5 to	o 1	
Student/ Homeroom R	atio: N/A		Mascot: Cougar	S		
School Colors:	Red					
Enrollment By Grade:	9-38 10-28 11-27 12-3					
BRIDGEWAY ACADEN					Phone:	N/A
334 2ND ST, CATASAU	IQUA, PA 18032				Grades:	PK - 12
Distance from Subject	: 8.0 Miles		School Type:	Regular		
Affiliation:	Christian		Gender:	Coed		
Students:	753		Student/Teacher	Ratio: 79.3 to	o 1	
Student/ Homeroom R	atio: N/A		Mascot: N/A			
School Colors:	N/A					
Enrollment By Grade:	PK-3 K-39 1-31 2-28	31 4-22 5-31 6-59 7-51 8-59	9-112 10-107 11-10	02 12-81		
NOTRE DAME OF BET	HLEHEM SCHOOL				Phone:	(610) 866-2231
1835 CATASAUQUA RI	D, BETHLEHEM, PA 1	)18			Grades:	PK - 8
Distance from Subject	: 8.0 Miles		School Type:	Regular		
Affiliation:	Roman Catholic		Gender:	Coed		
Students:	348		Student/Teacher	Ratio: 16.1 to	o 1	
Student/ Homeroom R	atio: N/A		Mascot: N/A			
School Colors:	Royal					
Enrollment By Grade:	PK-55 K-35 1-35 2-46	-33 4-34 5-43 6-36 7-47 8-39	9			
NOTRE DAME HIGH S	CHOOL				Phone:	(610) 868-1431
3417 CHURCH RD, EA	STON, PA 18045				Grades:	9 - 12
Distance from Subject	: 8.1 Miles		School Type:	Regular		
	Roman Catholic		Gender:	Coed		
Affiliation:			Student/Teesher	Patio: 17 2 #	<b>1</b>	
Affiliation: Students:	562		Student/Teacher	<b>Nalio.</b> 17.5 ll		



#### **Private Schools**

BETHLEHEM CATHOLIC HIGH SCHOOL       Phone:       (610) 866-0791         2133 MADISON AVE, BETHLEHEM, PA 18017       Grades:       9-12         Distance from Subject: 8.2 Miles       School Type:       Regular         Affiliation:       Roman Catholic       School Type:       Regular         Student/ Homeroom Ratio:       N/A       Student/Teacher Ratio: 18.7 to 1       Student/State         School Colors:       Brown       Bernellment By Grade:       9-12         Enrollment By Grade:       9-175 10-213 11-199 12-175       Mascot: Hawks       N/A         THE GODDARD SCHOOL       Brown       Bernel:       Cordes:       PK - KG         Distance from Subject:       8.3 Miles       School Type:       Regular       PK - KG         Student/ Homeroom Ratio:       N/A       Grades:       PK - KG       PK - KG         Distance from Subject:       8.1 Miles       Student/Teacher Ratio: 13.0 to 1       Student/Homeroom Ratio: N/A       Mascot: N/A         School Colors:       N/A       Enrollment By Grade:       PK - KG       Grades:       KG - 8         Overname Ratio:       13       Student/Teacher Ratio: 13.0 to 1       Student/Sechol Colors:       KG - 8         School Colors:       N/A       BETHLEHEM, PA 18018       School Type:       Regu	Student/ Homerod School Colors: Enrollment By Gra	om Ratio: N/A Royal ade: 9-149 10-110 11-123 12-180	Mascot: Crusad	ers		
Distance from Subject: 8.2 Miles       School Type:       Regular         Affiliation:       Roman Catholic       Gender:       Coed         Students:       762       Student/Teacher Ratio: 18.7 to 1         Student/ Homeroom Ratio:       N/A       Mascot:       Hawks         School Colors:       Brown       Brown       Enrollment By Grade: 9-175 10-213 11-199 12-175         THE GODDARD SCHOOL       grades       Phone:       N/A         4500 FALMER DR, BETHLEHEM, PA 18020       School Type:       Regular         Distance from Subject:       8.3 Miles       School Type:       Regular         Affiliation:       Unknown       Gender:       Coed       PK - KG         Distance from Subject:       13       Student/Teacher Ratio: 13.0 to 1       PK - KG         Student/ Homeroom Ratio:       N/A       Bascot:       N/A       School Colors:       N/A         Student/ Homeroom Ratio:       N/A       Bascot:       N/A       School Colors:       N/A         Enrollment By Grade:       PK-38 K-13       School Type:       Regular       Grades:       KG - 8         OverNance from Subject:       8.6 Miles       School Type:       Regular       Grades:       KG - 8         Distance from Subject:       8.6 Mi	BETHLEHEM CAT	HOLIC HIGH SCHOOL			Phone:	(610) 866-0791
Affiliation:       Roman Catholic       Gender:       Coed         Students:       762       Student/Teacher Ratio: 18.7 to 1         School Colors:       Brown       Mascot: Hawks         School Colors:       Brown       Mascot: Hawks         Enrollment By Grade:       9-175 10-213 11-199 12-175       Phone:       N/A         THE GODDARD SCHOOL       Grades:       PK - KG         4500 FALMER DR, BETHLEHEM, PA 18020       Grades:       PK - KG         Distance from Subject:       8.3 Miles       School Type:       Regular         Affiliation:       Unknown       Gender:       Coed         Student/ Homeroom Ratio:       N/A       Mascot:       N/A         School Colors:       N/A       Grades:       KG - 8         Distance from Subject: 8.6 Miles       School Type:       Regular	2133 MADISON A	/E, BETHLEHEM, PA 18017			Grades:	9 - 12
Students:       762       Student/Teacher Ratio: 18.7 to 1         Student/Homeroom Ratio:       N/A       Mascot: Hawks         School Colors:       Brown       Brown         Enrollment By Grade:       9-175 10-213 11-199 12-175       Mascot: Hawks         7HE GODDARD SCHOOL       Grades:       PK - KG         4500 FALMER DR, BETHLEHEM, PA 18020       Grades:       PK - KG         Distance from Subject:       8.3 Miles       School Type:       Regular         Affiliation:       Unknown       Gender:       Coed       Student/Teacher Ratio: 13.0 to 1         Studenty Homeroom Ratio:       N/A       Mascot:       N/A         School Colors:       N/A       Mascot:       N/A         Student/Homeroom Ratio:       N/A       Mascot:       N/A         School Colors:       N/A       Grades:       KG - 8         Distance from Subject:       8.6 Miles       School Type:       Regular         Affiliation:       Christian       Gender:       Coed       KG - 8         Distance f	Distance from Sul	biect: 8.2 Miles	School Type:	Regular		
Student/ Homeroom Ratio: N/A       Mascot: Hawks         School Colors:       Brown         Enrollment By Grade: 9-175 10-213 11-199 12-175       Phone:       N/A         4500 FALMER DR, BETHLEHEM, PA 18020       Grades:       PK - KG         Distance from Subject: 8.3 Miles       School Type:       Regular         Affiliation:       Unknown       Gender:       Coed         Student/ Homeroom Ratio:       N/A       Student/Teacher Ratio: 13.0 to 1         Student/ Homeroom Ratio:       N/A       Student/Teacher Ratio: 13.0 to 1         School Colors:       N/A       Mascot:       N/A         School Colors:       N/A       Student/Teacher Ratio: 13.0 to 1       Student/Reacher Ratio: 13.0 to 1         School Colors:       N/A       School Type:       Regular         Grades:       KG - 8       School Type:       Regular         I1414 PENNSYLVANIA AVE, BETHLEHEM, PA 18018       Grades:       KG - 8         Distance from Subject: 8.6 Miles       School Type:       Regular         Affiliation:       Christian       Gender:       Coed         Students:       41       Student/Teacher Ratio: 6.5 to 1       KG - 8         Students:       41       Student/Teacher Ratio: 6.5 to 1       KG - 8         Stude	Affiliation:	Roman Catholic	Gender:	Coed		
School Colors:       Brown         Enrollment By Grade:       9-175 10-213 11-199 12-175         THE GODDARD SCHOOL       Phone:       N/A         4500 FALMER DR, BETHLEHEM, PA 18020       Grades:       PK - KG         Distance from Subject:       8.3 Miles       School Type:       Regular         Affiliation:       Unknown       Gender:       Coed         Students:       13       Student/Teacher Ratio:       13.0 to 1         Student/Homeroom Ratio:       N/A       Mascot:       N/A         Enrollment By Grade:       PK-38 K-13       Mascot:       N/A         COVENANT CHRISTIAN ACADEMY OF THE LEE HI       Phone:       (610) 868-7302         1414 PENNSYLVANIA AVE, BETHLEHEM, PA 18018       Grades:       KG - 8         Distance from Subject:       8.6 Miles       School Type:       Regular         Affiliation:       Christian       Gender:       Coed         Students:       41       Student/Teacher Ratio: 6.5 to 1       KG - 8         Students:       41       Student/Teacher Ratio: 6.5 to 1       Mascot: Warriors         School Colors:       Maroon       Mascot: Warriors       Mascot: Warriors	Students:	762	Student/Teacher	Ratio: 18.7 1	to 1	
Enrollment By Grade: 9-175 10-213 11-199 12-175         THE GODDARD SCHOOL       Phone: N/A         4500 FALMER DR, BETHLEHEM, PA 18020       Grades: PK - KG         Distance from Subiect: 8.3 Miles       School Type: Regular         Affiliation:       Unknown       Gender: Coed         Students:       13       Student/Teacher Ratio: 13.0 to 1         Student/ Homeroom Ratio:       N/A         Enrollment By Grade:       PK-38 K-13         Covenant CHRISTIAN ACADEMY OF THE LEE HI         1414 PENNSYLVANIA AVE, BETHLEHEM, PA 18018       Brades: KG - 8         Distance from Subiect: 8.6 Miles       School Type: Regular         Affiliation:       Christian         Gender:       Covel         Students:       41         School Type:       Regular         Grades:       KG - 8         Distance from Subject: 8.6 Miles       School Type: Regular         Affiliation:       Covel         Students:       41         Student/Teacher Ratio: 6.5 to 1         Students:       Marcon	Student/ Homeroo	om Ratio: N/A	Mascot: Hawks			
THE GODDARD SCHOOL       Phone:       N/A         4500 FALMER DR, BETHLEHEM, PA 18020       Grades:       PK - KG         Distance from Subiect: 8.3 Miles       School Type:       Regular         Affiliation:       Unknown       Gender:       Coed         Students:       13       Student/Teacher Ratio: 13.0 to 1         Student/ Homeroom Ratio:       N/A       Mascot:       N/A         Enrollment By Grade:       PK-38 K-13       Mascot:       N/A         COVENANT CHRISTIAN ACADEMY OF THE LEE HI       Phone:       (610) 868-7302         1414 PENNSYLVANIA AVE, BETHLEHEM, PA 18018       Grades:       KG - 8         Distance from Subject:       8.6 Miles       School Type:       Regular         Affiliation:       Christian       Gender:       Coed         Students:       41       Student/Teacher Ratio: 6.5 to 1       KG - 8         Students:       41       Student/Teacher Ratio: 6.5 to 1       Mascot: Warriors         School Colors:       Marcon       Mascot: Warriors       Korriors	School Colors:	Brown				
4500 FALMER DR, BETHLEHEM, PA 18020 Distance from Subiect: 8.3 Miles Affiliation: Unknown Gender: Coed Students: 13 Student/Homeroom Ratio: N/A School Colors: N/A Enrollment By Grade: PK-38 K-13 COVENANT CHRISTIAN ACADEMY OF THE LEE HI 1414 PENNSYLVANIA AVE, BETHLEHEM, PA 18018 Distance from Subiect: 8.6 Miles Affiliation: Christian Gender: Coed Student/Teacher Ratio: 6.5 to 1 Student/Homeroom Ratio: N/A School Colors: MIA Distance from Subiect: 8.6 Miles Affiliation: Christian Gender: Coed Student/Teacher Ratio: 6.5 to 1 Student/Homeroom Ratio: N/A School Colors: MIA	Enrollment By Gra	ade: 9-175 10-213 11-199 12-175				
4500 FALMER DR, BETHLEHEM, PA 18020 Distance from Subiect: 8.3 Miles Affiliation: Unknown Gender: Coed Students: 13 Student/Homeroom Ratio: N/A School Colors: N/A Enrollment By Grade: PK-38 K-13 COVENANT CHRISTIAN ACADEMY OF THE LEE HI 1414 PENNSYLVANIA AVE, BETHLEHEM, PA 18018 Distance from Subiect: 8.6 Miles Affiliation: Christian Gender: Coed Student/Teacher Ratio: 6.5 to 1 Student/Homeroom Ratio: N/A School Colors: MIA Distance from Subiect: 8.6 Miles Affiliation: Christian Gender: Coed Student/Teacher Ratio: 6.5 to 1 Student/Homeroom Ratio: N/A School Colors: MIA						
Distance from Subject: 8.3 Miles       School Type:       Regular         Affiliation:       Unknown       Gender:       Coed         Students:       13       Student/Teacher Ratio: 13.0 to 1         School Colors:       N/A       Mascot:       N/A         Enrollment By Grade:       PK-38 K-13       Phone:       (610) 868-7302         COVENANT CHRISTIAN ACADEMY OF THE LEE HI       Phone:       (610) 868-7302         1414 PENNSYLVANIA AVE, BETHLEHEM, PA 18018       School Type:       Regular         Distance from Subject:       8.6 Miles       School Type:       Regular         Affiliation:       Christian       Gender:       Coed         Students:       41       Student/Teacher Ratio: 6.5 to 1       KG - 8         Student/ Homeroom Ratio:       N/A       Mascot: Warriors         School Colors:       Maroon       Mascot: Warriors	THE GODDARD S	CHOOL			Phone:	N/A
Affiliation:       Unknown       Gender:       Coed         Students:       13       Student/Teacher Ratio: 13.0 to 1         Student/ Homeroom Ratio:       N/A       Mascot:       N/A         School Colors:       N/A       Mascot:       N/A         Enrollment By Grade:       PK-38 K-13       Phone:       (610) 868-7302         COVENANT CHRISTIAN ACADEMY OF THE LEE HI       Phone:       (610) 868-7302         1414 PENNSYLVANIA AVE, BETHLEHEM, PA 18018       Grades:       KG - 8         Distance from Subject:       8.6 Miles       School Type:       Regular         Affiliation:       Christian       Gender:       Coed         Students:       41       Student/Teacher Ratio: 6.5 to 1       Student/Teacher Ratio: 6.5 to 1         Student/ Homeroom Ratio:       N/A       Mascot:       Warriors         School Colors:       Maroon       Mascot:       Warriors					Grades:	PK - KG
Students:       13       Student/Teacher Ratio: 13.0 to 1         Student/ Homeroom Ratio:       N/A       Mascot:         School Colors:       N/A         Enrollment By Grade:       PK-38 K-13         COVENANT CHRISTIAN ACADEMY OF THE LEE HI       Phone:         1414 PENNSYLVANIA AVE, BETHLEHEM, PA 18018       Grades:         Distance from Subject:       8.6 Miles         Affiliation:       Christian         Gender:       Coed         Student/Teacher Ratio:       6.5 to 1         Student/ Homeroom Ratio:       N/A	Distance from Sul	biect: 8.3 Miles	School Type:	Regular		
Student/ Homeroom Ratio: N/A       Mascot: N/A         School Colors:       N/A         Enrollment By Grade: PK-38 K-13       Phone:         COVENANT CHRISTIAN ACADEMY OF THE LEE HI       Phone:         1414 PENNSYLVANIA AVE, BETHLEHEM, PA 18018       Grades:         Distance from Subject: 8.6 Miles       School Type:         Affiliation:       Christian         Students:       41         Student/ Homeroom Ratio: N/A         Student/ Homeroom Ratio: N/A         School Colors:         Marcon	Affiliation:	Unknown		0000		
School Colors:       N/A         Enrollment By Grade:       PK-38 K-13         COVENANT CHRISTIAN ACADEMY OF THE LEE HI       Phone:       (610) 868-7302         1414 PENNSYLVANIA AVE, BETHLEHEM, PA 18018       Grades:       KG - 8         Distance from Subject:       8.6 Miles       School Type:       Regular         Affiliation:       Christian       Gender:       Coed         Students:       41       Student/Teacher Ratio: 6.5 to 1       Student/Teacher Ratio: 6.5 to 1         Student/ Homeroom Ratio:       N/A       Mascot:       Warriors         School Colors:       Maroon       Maroon	Students:	13	Student/Teacher	Ratio: 13.01	to 1	
Enrollment By Grade: PK-38 K-13          COVENANT CHRISTIAN ACADEMY OF THE LEE HI       Phone:       (610) 868-7302         1414 PENNSYLVANIA AVE, BETHLEHEM, PA 18018       Grades:       KG - 8         Distance from Subject: 8.6 Miles       School Type:       Regular         Affiliation:       Christian       Gender:       Coed         Students:       41       Student/Teacher Ratio: 6.5 to 1       For the second sec	Student/ Homeroo	om Ratio: N/A	Mascot: N/A			
COVENANT CHRISTIAN ACADEMY OF THE LEE HI       Phone:       (610) 868-7302         1414 PENNSYLVANIA AVE, BETHLEHEM, PA 18018       Grades:       KG - 8         Distance from Subject:       8.6 Miles       School Type:       Regular         Affiliation:       Christian       Gender:       Coed         Students:       41       Student/Teacher Ratio: 6.5 to 1       Student/ Homeroom Ratio:         Student/ Homeroom Ratio:       N/A       Mascot:       Warriors         School Colors:       Maroon       Maroon       Karriors	School Colors:	N/A				
1414 PENNSYLVANIA AVE, BETHLEHEM, PA 18018     Grades:     KG - 8       Distance from Subject:     8.6 Miles     School Type:     Regular       Affiliation:     Christian     Gender:     Coed       Students:     41     Student/Teacher Ratio:     6.5 to 1       Student/ Homeroom Ratio:     N/A     Mascot:     Warriors       School Colors:     Maroon     Maroon     KG - 8	Enrollment By Gra	ade: PK-38 K-13				
1414 PENNSYLVANIA AVE, BETHLEHEM, PA 18018     Grades:     KG - 8       Distance from Subject:     8.6 Miles     School Type:     Regular       Affiliation:     Christian     Gender:     Coed       Students:     41     Student/Teacher Ratio:     6.5 to 1       Student/ Homeroom Ratio:     N/A     Mascot:     Warriors       School Colors:     Maroon     Maroon     KG - 8					Dhanas	(610) 969 7202
Distance from Subject:     8.6 Miles     School Type:     Regular       Affiliation:     Christian     Gender:     Coed       Students:     41     Student/Teacher Ratio:     6.5 to 1       Student/ Homeroom Ratio:     N/A     Mascot:     Warriors       School Colors:     Maroon     Maroon     Mascot:						( )
Affiliation:     Christian     Gender:     Coed       Students:     41     Student/Teacher Ratio: 6.5 to 1       Student/ Homeroom Ratio:     N/A     Mascot:       School Colors:     Maroon			School Type:	Poquiar	Grades.	NG - 0
Students:     41     Student/Teacher Ratio: 6.5 to 1       Student/ Homeroom Ratio:     N/A     Mascot:       School Colors:     Maroon				0		
Student/ Homeroom Ratio:     N/A     Mascot:     Warriors       School Colors:     Maroon					<u>, 1</u>	
School Colors: Maroon					/ I	
				3		

Prepared by RE/MAX real estate

© Homes Media Solutions The accuracy of all information is deemed reliable, but is not guaranteed.

RF///PX\*

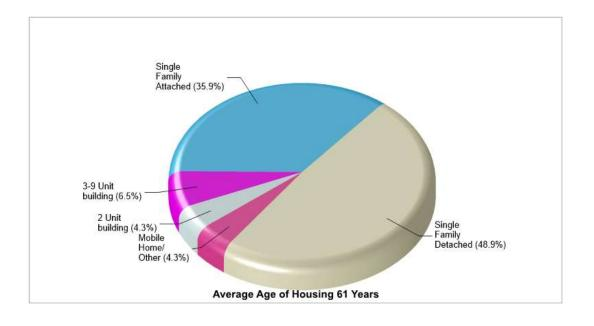


# **Housing Information**

## Chapman

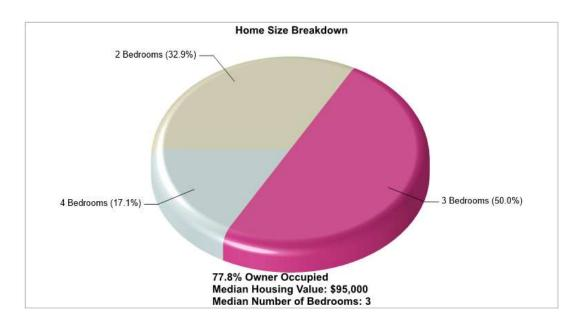
Prepared by RE/MAX real estate





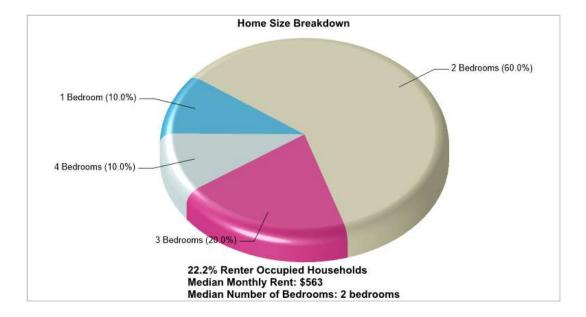
Location: Chapman, PA City/Area Housing Characteristics

#### Location: Chapman, PA City/Area Home Ownership





#### Location: Chapman, PA City/Area Rental





#### **Recent Home Sales**

**Housing Information** 



Location: Chapman, PA Home Sales Pricing Pattern



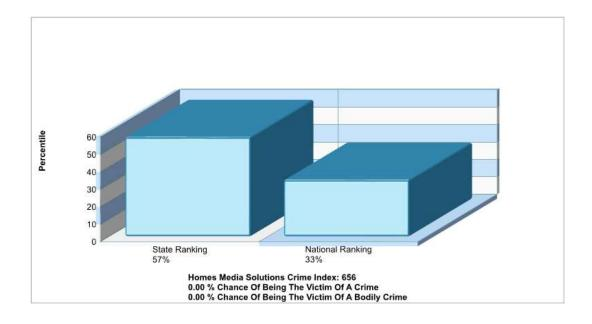
# **Crime Information**

## Chapman

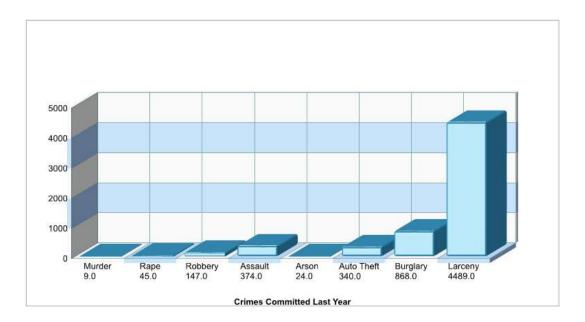
Prepared by RE/MAX real estate



Location: Chapman, PA City/Area Crime Index



Location: Chapman, PA City/Area Crime Incidents





# **Climate Information**

## Chapman

Prepared by RE/MAX real estate

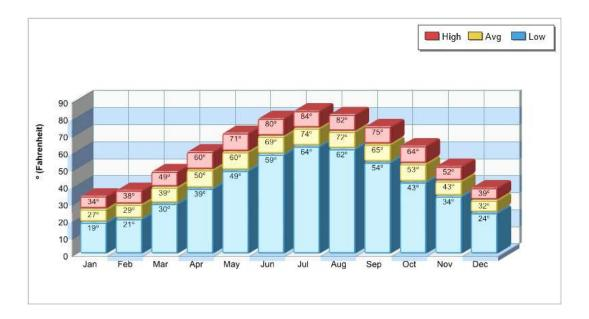
RF/MAX\*





Average Precipitation Measured at ALLENTOWN AIRPORT (elevation: 388ft.)

Temperature Measured at ALLENTOWN AIRPORT (elevation: 388ft.)





# **Houses of Worship**

### Chapman

Prepared by RE/MAX real estate

**Houses of Worship** 



#### **Houses of Worship**

CHAPMAN QUARRIES UNTD METHDST	Phone:	610837093
1433 MAIN ST Bath, PA 18014	Distance from Subject:	0.32 mile
Denomination: Methodist Churches		
COVENANT UNITED METHDST CHRCH	Phone:	610837751
2715 MOUNTAIN VIEW DBath, PA 18014	Distance from Subject:	1.41 mile
Denomination: Methodist Churches		
JEHOVAHS WITNESSES OF NAZARETH	Phone:	610759402
2317 YOST RD Bath, PA 18014	Distance from Subject:	1.49 mile
Denomination: Churches of the Nazarene		
CHRIST UCC CHURCH	Phone:	610837034
109 S CHESTNUT ST Bath, PA 18014	Distance from Subject:	2.18 mile
Denomination: Churches of Christ		
ST JOHNS LUTH CHR NRSY PROGRAM	Phone:	610837106
206 E Main St Bath, PA 18014	Distance from Subject:	2.38 mile
Denomination: Lutheran Churches		
HOLY CROSS LUTHERAN CHURCH	Phone:	610759736
696 JOHNSON RD Nazareth, PA 18064	Distance from Subject:	2.50 mile
Denomination: Lutheran Churches		
EMMANUEL EVNGLCL LUTH CHRCH	Phone:	610837174
3175 VALLEY VIEW DR Bath, PA 18014	Distance from Subject:	2.69 mil
Denomination: Lutheran Churches		
ST PETERS UNITED CHURCH CHRST	Phone:	610837742
8143 VALLEY VIEW RD Northampton, PA 18067	Distance from Subject:	2.99 mil
Denomination: Churches of Christ		
CHRIST CHURCH LITTLE MOORE	Phone:	61083760
913 S MINK RD Danielsville, PA 18038	Distance from Subject:	4.09 mile
Denomination: Churches of Christ		
CARPENTERS COMMUNITY CHURCH	Phone:	484285003
4609 Newburg Rd Nazareth, PA 18064	Distance from Subject:	4.09 mile
Denomination: Churches, Denomination Unknown		
BUSHKILL UNITED METHODIST CHR	Phone:	610759713
1330 Church Rd Wind Gap, PA 18091	Distance from Subject:	4.35 mile
Denomination: Methodist Churches		
GOD'S MISSIONARY CHURCH	Phone:	61026244

Prepared by RE/MAX real estate



#### **Houses of Worship**

Denomination: Churches, Denomination Unknown

HOLY FAMILY CHURCH	Phone:	610759087
23 FOREST DR Nazareth, PA 18064	Distance from Subject:	4.74 mile
Denomination: Churches, Denomination Unknown		
GOOD SHEPHERD LUTH CHURCH	Phone:	610262951
1335 OLD CARRIAGE RDNorthampton, PA 18067	Distance from Subject:	4.77 mile
Denomination: Lutheran Churches		
ZIONS STONE UNITED CHRCH CHRST	Phone:	610262113
51 CHURCH RD Northampton, PA 18067	Distance from Subject:	4.77 mile
Denomination: Churches of Christ		
ST BRIGID EPISCOPAL CHURCH	Phone:	61074639 <sup>2</sup>
310 Madison Ave Nazareth, PA 18064	Distance from Subject:	4.89 mil
Denomination: Episcopal Churches		
NAZARETH BAPTIST CHURCH	Phone:	610863927
10 Center Sq Nazareth, PA 18064	Distance from Subject:	5.08 mile
Denomination: Baptist Churches		
NAZARETH MORAVIAN CHURCH	Phone:	610759316
4 S MAIN ST Nazareth, PA 18064	Distance from Subject:	5.10 mil
Denomination: Churches of the Nazarene		
SCHOENECK MORAVIAN CHURCH	Phone:	610759037
316 N BROAD STREET EXTEzareth, PA 18064	Distance from Subject:	5.18 mil
Denomination: Churches, Denomination Unknown		
MARANATHA FAMILY FELLOWSHIP	Phone:	610746506
450 JACOBSBURG RD Nazareth, PA 18064	Distance from Subject:	5.21 mil
Denomination: Mennonite Churches		

Denomination: Mennonite Churches



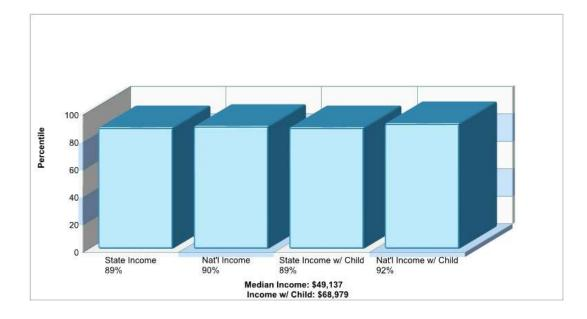
## **County Facts**

## Chapman

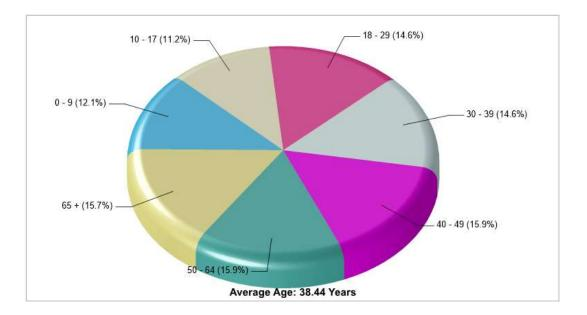
Prepared by RE/MAX real estate



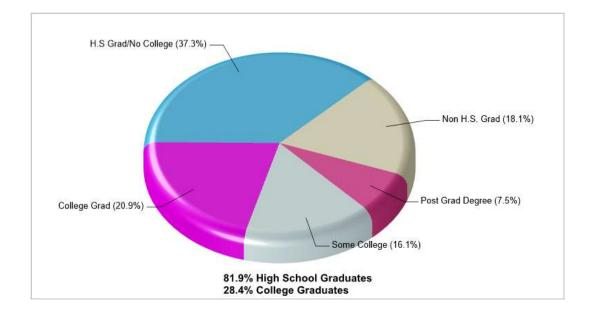
Location: Chapman, PA County Income



Location: Chapman, PA County Age Breakdown

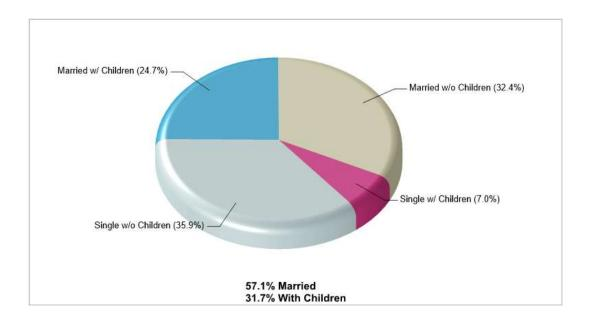






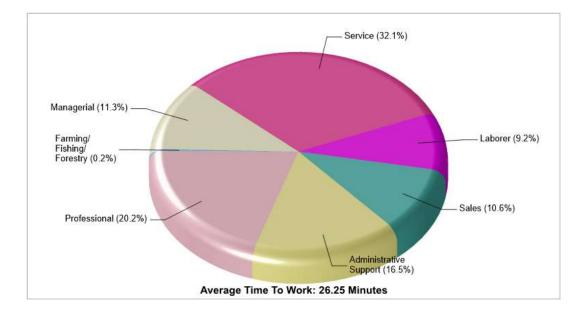
Location: Chapman, PA County Adult Education Level

Location: Chapman, PA County Household Characteristics





Location: Chapman, PA County Employment





# **State Facts**

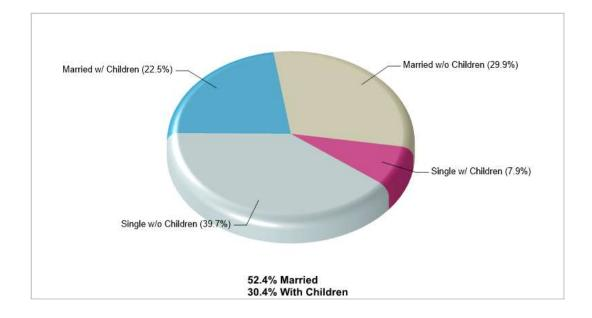
### Chapman

Prepared by RE/MAX real estate

© Homes Media Solutions The accuracy of all information is deemed reliable, but is not guaranteed.

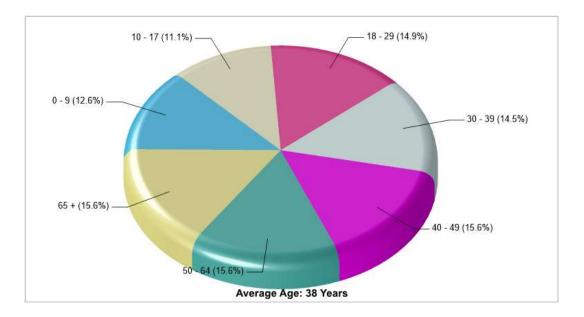
RF///HX\*



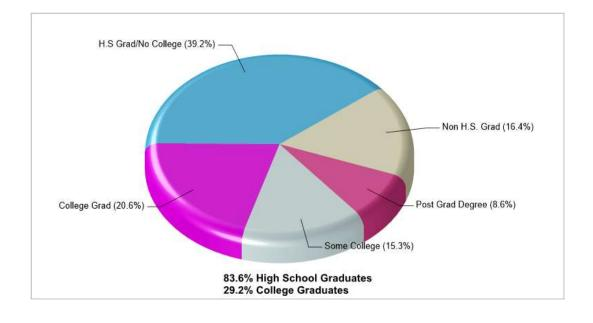


Location: Chapman, PA State Household Characteristics

#### Location: Chapman, PA State Age Breakdown







Location: Chapman, PA State Adult Education Level

Location: Chapman, PA State Employment

